ECOLOGY, BEHAVIOR AND BIONOMICS





Nymph and Adult Biology of *Euschistus cornutus* Dallas: a Potential Soybean Pest in the Neotropics

AR PANIZZI¹, NF WEBBER², T LUCINI³

¹Lab of Entomology, Embrapa Wheat, Passo Fundo, RS , Brasil
²Dept of Agronomy, Univ of Passo Fundo, Passo Fundo, RS , Brasil
³Dept of Zoology, Federal Univ of Paraná, P.O. Box 19020, Curitiba, PR , Brasil

Keywords

Heteroptera, Pentatomidae, stink bug, host plants

Correspondence

AR Panizzi, Lab of Entomology, Embrapa Wheat, Passo Fundo, RS 99001-970, Brasil; antonio.panizzi@embrapa.br

Edited by Marcelo N Rossi – UNIFESP

Received 16 August 2016 and accepted 8 November 2016 Published online: 15 December 2016

© Sociedade Entomológica do Brasil 2016

Abstract

Laboratory studies with Euschistus cornutus Dallas indicated that nymphs complete development when feeding on green bean, Phaseolus vulgaris L. pod, on soybean, Glycine max (L.) Merrill pod, and on raw shelled peanut, Arachis hypogaea L., but not on fruit (berry) of privet, Ligustrum lucidum Ait. Total mortality was lower on green bean pod (45%), and higher on soybean pod and peanut raw (75 and 80%, respectively). Nymph developmental time was significantly longer for females feeding on green bean pod (37.4 days) than on soybean pod (27 days); a single data was observed on peanut raw (32 days). Males showed no significant differences in total nymph developmental time among foods (31.3 to 33.0 days). At adult emergency, fresh body weight of females (52.2 to 68.5 mg) and males (61.9 to 71.3 mg) did not show statistical differences among foods tested nor between genders. Survivorship of E. cornutus adult after 50 days was greater on peanut raw than on green bean or soybean pod; on privet berry, the majority of males and females (>80%) were dead after 20 days. The reproductive performance data was, in general, greater on peanut raw than on green bean or soybean pod; on privet fruit, no female laid eggs. Fresh body weight gain occurred on all foods, except on privet berry, on which adults lost weight over time. Records of specimens from insect collections in Brazil indicated that E. cornutus occurs in the Southeast and South regions (19° to 31° S latitude). The most common host plant is soybean, suggesting a potential pest status of this stink bug on this crop in the future.

Introduction

Stink bugs of the genus *Euschistus* Dallas comprise ca. 70 species distributed in the Neotropical region (Barth & Grazia 2012) and, at least, 19 species distributed in the Nearctic region (Froeschner 1988); this genus is one of the biggest within the subfamily Pentatominae. In the Nearctic region, the most common species is *Euschistus servus* (Say), whereas in the Neotropical region, *Euschistus heros* (F.) is the most abundant, both pest of soybean [*Glycine max* (L.) Merrill]. *E. heros* was rarely found in the neotropics up to

the 1970 decade (Panizzi *et al* 1977), but nowadays, it is widespread causing significant damages to soybean and other crops, mostly in Brazil and in other countries of South America (Panizzi *et al* 2012); recently, it was reported damaging soybean in Argentina (Saluso *et al* 2011). Because of the great number of species of *Euschistus* occurring in the neotropics, more species are expected to become pests of economic plants cultivated in this region.

Euschistus cornutus Dallas was reported as the most abundant species in the genus *Euschistus* in South America in the 1980s (Rolston 1982). It is considered a species inhabiting preferably natural forests in the neotropics, and, because of its non-pest status, very little information about its bioecology is available in the literature. Despite of that, a survey made in entomological collections in Brazil showed that the majority of the individuals from cultivated plants were collected from the soybean crop in the Southern region of Brazil. In addition, *E. cornutus* was reported to be also present in Argentina and Paraguay (Kirkaldy 1909).

In recent visits (2015/2016) to soybean fields in Southwestern region of Paraná state, Brazil, several individuals (nymphs and adults) of *E. cornutus* were collected on this crop during the reproductive period (at pod-filling R5 stage of Fehr *et al* (1971)). Similar to what has occurred with *E. heros*, which was rare and became extremely abundant on soybean, *E. cornutus* may have potential to become a soybean pest in the future. Therefore, we studied the nymph and adult biology of *E. cornutus* on soybean pod, on green bean (*Phaseolus vulgaris* L.), on raw shelled peanut (*Arachis hypogaea* L.), and on fruit (berry) of privet, *Ligustrum lucidum* Ait., these last three foods commonly used to rear stink bugs in our laboratory.

Material and Methods

Stink bug colonies

Adults and nymphs of *E. cornutus* were collected on soybean plants, and on two wild plants, *Solanum atropurpureum* L. (Solanaceae) and on *Hybanthus bigibbosus* (St. Hil.) Haffl. (Violaceae) growing nearby soybean fields in Francisco Beltrão Co. ($26^{\circ}04$ 'S; $53^{\circ}03$ 'W), in Paraná state, Brazil. The stink bugs were taken to the Laboratory of Entomology of the Embrapa Wheat Research Center located in Passo Fundo, RS, Brazil ($28^{\circ}15$ 'S; $52^{\circ}24$ 'W), where a colony was established. They were placed into plastic cages ($25 \times 20 \times 20$ cm) lined with filter paper. The cages were kept in a walk-in chamber at $25 \pm 1^{\circ}$ C, $65 \pm 10\%$ relative humidity, and photoperiod of 14L:10D hours.

As food, a standard food source routinely used in our laboratory to rear several species of phytophagous stink bugs was used composed by fresh green bean pod, mature soybean seed, raw shelled peanut, and fruit (berry) of privet, which was replaced once a week. From the rearing cages, eggs were collected daily and placed inside small plastic boxes ($11 \times 11 \times 3.5$ cm) containing the foods mentioned above, with wet cotton on a plastic lid (2 cm diameter, used to provide water) to obtain nymphs and adults.

Nymph biology of E. cornutus on different food sources

This study was conducted during January 2015 to February 2015 in the Laboratory of Entomology of the Embrapa Wheat

research unit. On the first day of the second instar (first instars stay grouped and do not feed), nymphs were separated from the rearing boxes and placed into small Petri dishes (6.0×1.0 cm) lined with a filter paper, and fed with the following foods (20 nymphs/food): fresh green bean pod, soybean pod at pod-filling R5 stage, raw shelled peanut, and fruit (berry) of privet. These foods were chosen because they are used as a standard food to rear stink bugs in the laboratory. To provide water, wet cotton placed on a plastic lid (2 cm diameter) was offered.

The Petri dishes were placed randomly in an environmental chamber maintained at $25\pm1^{\circ}$ C and $65\pm5\%$ RH and photoperiod of 14L:10D. Every day observations were made to check for nymph survivorship and instar change, to determine the following parameters: nymph developmental time, percentage of mortality of each instar, and developmental time from second instar to adult. At adult emergence, the sex was determined and its fresh body was measured using an electronic balance (Sartorius model BP210S).

Adult biology of E. cornutus on different food sources

This study was conducted from March to July 2015 in the Laboratory of Entomology of the Embrapa Wheat to evaluate adult survivorship and reproduction. Adults were obtained from additional nymphs reared in the laboratory using the foods described for keeping the stink bugs colonies above. On the day of emergence, 40 pairs were separated and had their weight taken; after that, the female/male pairs were individually placed in a plastic rearing box ($11 \times 11 \times 3.5$ cm) lined with filter paper. Water was provided as described for the nymph biology. Adult performance was evaluated on the following foods (n = 10 pairs in each food): fresh green bean pod, soybean pod at pod-filling R5 stage, raw shelled peanut, and fruit (berry) of privet. The boxes were placed randomly in an environmental chamber maintained at 25±1°C and 65±5% RH and photoperiod of 14L:10D.

Daily observations were made to determine females and males' survivorship up to 50 days, and reproduction (egg masses and total eggs) and egg fertility. Adults (females and males) had their weight measured every 7 days during 4 weeks. The following parameters were calculated: percentage of females ovipositing, mean pre-oviposition time, mean number of egg masses and eggs per female, percentage of egg hatched, and percent fresh adult body weight change of females and males over time. Because the number of adults reaching the fourth week was small, fresh body weight change was calculated considering both males and females together.

Data from the nymph and adult biology studies were submitted to analysis of variance (ANOVA), and means were separated applying the Tukey's test (P < 0.05) using the R program (R Development Core Team 2014).

Results

Nymph biology of E. cornutus on different food sources

The laboratory studies with *E. cornutus* nymphs indicated that they were able to complete development when fed on green bean pod (GBP), soybean pod (SB), and peanut raw (PR), but not on privet berry (PB). The mortality for each instar was variable according to food source provided; however, the total mortality was lower on green bean pod (45%), and higher on soybean pod and peanut raw (75 and 80%, respectively) (Table 1). The mortality rate on each instar was variable according to food source provided; on green bean pod and peanut raw, the second instar presented the highest mortalities (25 and 40%, respectively), whereas on soybean pod, the mortality was higher at the fifth instar (40%).

Nymph developmental time among food sources varied significantly (P < 0.05) only during the second instar, which on soybean pod, nymphs took less time (6.9 days) to complete its development compared to peanut raw (11.1 days); however, it was not statistically different of green bean pod (9.2 days). On privet fruit, no nymphs pass to the third instar. The total developmental time to reach adulthood was significantly longer for females feeding on green bean pod (37.4 days) than on soybean pod (27 days); a single data was observed on peanut raw (32 days), and it was not included in the statistical analysis. Regarding males, no significant differences in total nymph developmental time among foods was observed, which ranged from 31.3 to 33.0 days (Table 1).

At the adult emergency day, fresh body weight of both, females and males, did not show statistical differences among foods on which nymphs completed development, i.e., green bean pod, soybean pod, and peanut raw, on which body weight ranged from 52.2 to 68.5 mg for females and 61.9 to 71.3 mg for males. The weights between females and males in each food were similar (GBP = 68.5 and 71.0 mg; SP = 67.9 and 71.3 mg; and PR = 52.2 and 61.9 mg, respectively). In general, there was a tendency of adults to weigh less on peanut raw compared to green bean or soybean pod, but no statistical differences were observed.

Adult biology of E. cornutus on different food sources

Survivorship of *E. cornutus* adult over 50 days showed a sharp decrease after 10 days in all food sources, except on peanut raw (Fig 1). This last food showed the highest survivorship values at all 10-days intervals during 50 days, to both, females and males (60 and 50%, respectively on day 50). On green bean pod and soybean pod, females showed a similar survivorship values after 50 days (50 and 40%, respectively) (Fig 1a); whereas for males, there was a bigger difference between these foods (50 and 20%, respectively) (Fig 1b). On privet berry, the majority of males and females (>80%) were dead after 20 days (Fig 1).

The reproductive performance data showed that the percentage of females that oviposited varied from 40 to 60% among foods, with peanut raw and green bean pod presenting the highest values, followed by soybean pod; on privet fruit, no female laid eggs (Table 2). The pre-oviposition period of females did not show statistical differences among foods, despite the tendency of longer time on green bean compared to that on soybean pod and peanut raw.

For fecundity, considering the number of egg masses per female, there were significant differences, with females

Table 1 Mean (±SEM) developmental time and survivorship of *Euschistus cornutus* nymphs feeding on different food sources in laboratory conditions.

Food source	Stadium duration (days)				Total developmental time (days) ^b	
[Initial # of nymphs] ^a	Second	Third	Fourth	Fifth	Female	Male
Green bean pod [20] (45%) ^b	9.2 ± 0.61ab [18] (10%)ª	7.9±0.77a [13] (25%)	7.7±0.34a [12] (5%)	11.6±0.78a [11] (5%)	37.4±0.73a [7]	32.5±0.52a [4]
Soybean pod [20] (75%) ^b	6.9±0.34b [17] (15%)	8.0±0.89a [15] (10%)	8.1±0.76a [13] (10%)	11.4 ± 1.19a [5] (40%)	27.0 ± 1.20b [3]	33.0±4.95a [2]
Peanut raw [20] (80%) ^b	11.1±1.10a [16] (20%)	11.9 ± 2.09a [8] (40%)	6.0±0.35a [4] (20%)	11.0 ± 1.27a [4] (0%)	32.0 ^c [1]	31.3 ± 5.04a [3]
Privet (berry)	0.0	-	-	-	-	-
[20] (100%) ^b	[0] (100%)	-	-	-	-	-

Means in each column followed by the same letter are not significantly different among themselves (P < 0.05; Tukey test for all variables, except for total developmental time of female, in which was applied Student's t test to compare between green bean pod and soybean pod).

^a Initial number of nymphs; in parentheses percent mortality of each instar.

^b From second stadium to adult; in parentheses total mortality (percent) on each food.

^c Data was not considered for statistical analyses because only one individual survived.

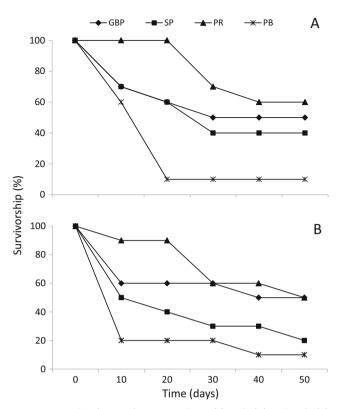


Fig 1 Survivorship (percent) up to 50 days of female (**A**) and male (**B**) adults of *Euschistus cornutus* feeding on different food sources in the laboratory. *GBP* green bean pod, *SP* soybean pod, *PR* peanut raw, and *PB* privet berry.

feeding on peanut raw laying three times more egg masses/ female compared to those that fed on green bean pod, and five times more egg masses/female compared to those that fed on soybean pod. Regarding the total number of eggs per female, on peanut raw, a significantly greater number of eggs was produced by females, compared to the number of eggs laid on soybean pod, which did not differ from that on green bean pod. Egg hatchability reached the highest value on green bean pod (> than 75%), significantly greater than on peanut raw, wherein only ca. 40% of the eggs hatched; on soybean pod, an intermediate value was observed (Table 2). In relation to fresh body weight change, we observed the occurrence of a significant weight gain mostly during the first week of adult life on green bean pod (26.9%), soybean pod (15.4%), and peanut raw (32.5%); whereas on privet berry, adults lost weight (–14.8%). During the second and third weeks, in general, adults showed either weight gain or no weight gain, depending on the type of food provided. During the second week on green bean pod, adults showed a tiny loss of weight (–0.1%), as well as on privet berry (–2.9%); however, on peanut raw, adults showed a slight weight gain (1.5%) and, on soybean pod, a high weight gain (17%), which was significantly higher among all foods (Fig 2).

During the third week, no weight gain was observed on soybean pod, whereas on green bean pod and peanut raw, small weight gains occurred (7.7 and 3.2%, respectively); on privet, adults lost weight (-1.9%). In the last and fourth week, adults on all food sources tested showed lost weight, ranging from -1.5 to -3.9%, with no significant differences among them. Considering the total time evaluated (4 weeks), in general, fresh body weight gain occurred on all foods, except on privet berry, on which adults lost weight over time (Fig 2).

Discussion

The nymph mortality observed for *E. cornutus* on soybean pods was higher than that observed for another species of Neotropical *Euschistus* (*E. heros* for example) feeding on the same food (16.5%, Villas Bôas & Panizzi 1980, 28.6%, Pinto & Panizzi 1994, 13.3%, Medeiros & Megier 2009, 47.5%, Azambuja *et al* 2013) or feeding on the fruits of the weed *Euphorbia heterophylla* L. (21.5%, Pinto & Panizzi 1994). Azambuja *et al* (2013) also observed that even providing a standard diet (composed by a mixture of green bean pod, privet fruit, and peanut raw) used to rear stink bugs in the laboratory, the total nymph mortality of *E. heros* was high (47.5%). Mortality of all nymphs of *E. cornutus* on privet was also observed for the Nearctic *E. servus* (Say) feeding on another species of privet, *Ligustrum sinense* Lour.; however,

Table 2Reproductiveperformance of femalesEuschistus cornutus feeding ondifferent food sources inlaboratory conditions.

Food source	Females laying eggs	Pre-oviposition time	Number/Fei	Number/Female	
	(%)	(days)	Egg masses	Eggs	(%)
Green bean	60 [6]ª	75.3±23.4a	5.5 ± 1.3b	74.3 ± 22.1ab	76.7±6.3a
Soybean pod	40 [4]	44.5 ± 7.6a	3.0±1.1b	22.3 ± 8.6b	66.7±14.2ab
Peanut raw	60 [6]	40.0±7.6a	15.0 ± 0.7a	162.8 ± 39.6a	40.8±4.6b
Privet (berry)	o [0]	-	-	-	-

Means in each column followed by the same letter do not differ significantly (P < 0.05; Tukey test). ^a Number of adults that oviposited.

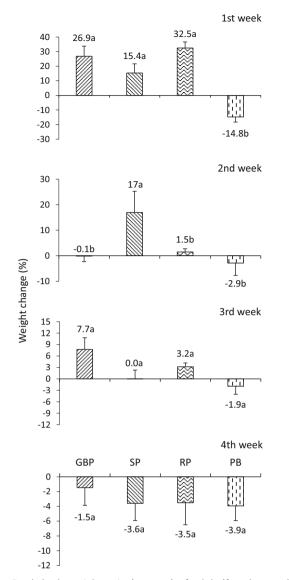


Fig 2 Fresh body weight gain (percent) of adult (female + male) *Euschistus cornutus* during the first 4 weeks of adult life feeding on different food sources in the laboratory. *GBP* green bean pod, *SP* soybean pod, *PR* peanut raw, and *PB* privet berry. Means followed by the same *letter* among foods in each week do not differ significantly using the Tukey test (P < 0.05).

this last species on soybean showed a very low mortality (8.0%) (Jones 1979).

The nymph developmental time (second to fifth instar) observed for *E. cornutus* on the foods tested on which they were able to complete development is higher than the time spent by *E. heros* to complete development on soybean and on *E. heterophylla* (range from 20.8 to 23.9 days) (Villas Bôas & Panizzi 1980, Pinto & Panizzi 1994). However, it was similar for *E. heros* to complete development on soybean structures (range from 30.0 to 36.6 days) (Azambuja *et al* 2013), and for *E. servus* on several plants including soybean (24.0 to 46.3 days) (Jones 1979).

Adult body weight of *E. cornutus* at emergence day of ca. 70 mg (mean of female and male) on both soybean pod and on green bean pod is similar to the weight of *E. heros* reared on soybean pod (67 mg, Meneguin *et al* 1989, 75 mg, Medeiros & Megier 2009), and on standard diet (75.6 mg, Azambuja *et al* 2013). In addition, it was higher than that on green bean (61 mg) (Meneguin *et al* 1989) and on soybean pod (range from 62.5 to 65.7 mg) (Azambuja *et al* 2013).

Survivorship of about 50% of adults after 50 days (except males on soybean pod = 20%) on all food sources tested, except on privet berry, suggest their suitability for *E. cornutus* adult life. Although total longevity was not calculated because observations were discontinued on day 50, the relatively high survivorship up to this day suggests a mean total longevity of at least 50 days. This value of survivorship at day 50 is similar to that observed for *E. heros* feeding on the weed *Acanthospermum hispidum* DC. (Compositae) in the green house (Panizzi & Rossi 1991), and lower than those observed for *E. heros* feeding on soybean (80%, Pinto & Panizzi 1994, 70%, Medeiros & Megier 2009) or on *E. heterophylla* (70%) (Pinto & Panizzi 1994).

Adult reproduction with the greater fecundity of females fed on peanut raw and, to a lesser extent, on green bean pod is in agreement with data of several species of phytophagous stink bugs that show enhanced fecundity when feeding on these foods alone or combined (e.g., Sailer 1952, Harris & Todd 1981, Jones & Brewer 1987, Silva et al 2008, 2011, Medal et al 2012). Peanut plus green bean pod is recommended and used worldwide as a standard food to keep stink bugs colony in the laboratory (e.g., Jones 1985). Moreover, recently developed artificial diets to rear E. heros successfully are based on lyophilized peanut seed raw plus green bean pod (Mendonza et al 2016). On soybean pod and green bean pod, E. cornutus fecundity was, in general, similar which demonstrates that on these two crops, it may become a pest, particularly in the former. This suspicion is reinforced because the majority of the records available of E. cornutus on plants is on soybean (see discussion ahead).

The fact that *E. cornutus* adult increased in fresh body weight on green bean pod, soybean pod, and raw peanut during the first 3 weeks of adult life further support the previous data discussed and reinforce the suitability of these foods sources for adult biology. In a similar way, the fact that bugs did not gain and, actually, lost weight on privet berry confirms its inadequacy as a food source for this particular stink bug species. For other species of pentatomids, however, it has allowed not only body weight gain but also promoted increased fecundity (Panizzi *et al* 1996, Panizzi & Mourão 1999, Coombs 2004).

Data obtained for *E. cornutus* deposited in insect collections in Brazil indicated that it occurs in the Southeast and South regions (Fig 3). The 46 records in where it was collected on different plants range from 19° to 31° S latitude

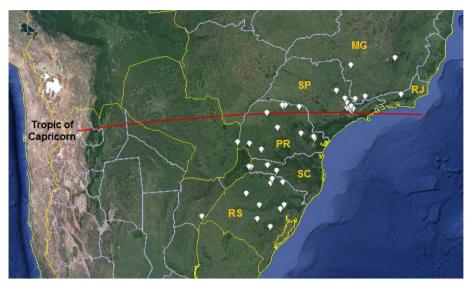


Fig 3 Records on the geographical distribution of adult *Euschistus cornutus* collected in Brazil [based on specimens deposited in insect collections at Embrapa Soybean, Embrapa Wheat, Federal University of Rio Grande do Sul (UFRGS), Federal University of Paraná (UFPR), and Zoobotanical Foundation of Rio Grande do Sul State (FZB)]. *White arrows* indicate the locations of collections. *RS* Rio Grande do Sul, *SC* Santa Catarina, *PR* Paraná (South region), *SP* São Paulo, *MG* Minas Gerais, *RJ* Rio de Janeiro (Southeast region).

Location	Date (month/day/year or month/year)	Host plant	Collector	Latitude
Santa Teresa—ES	11/30/1967	_	C Elias & CT Elias	19°56'09″
Catas Altas—MG	03/1963	-	F Werner, U Martins & L Silva	20°09'15″
Passos—MG	11/1961	-	C Elias	20°44′16″
Rio Claro—SP	09/04/1993	-	FM Bianchi	22°24′15″
Guapimirim—RJ	03/01/1969	-	Fragoso	22°32′25″
Campos do Jordão—SP	24/01/1963	-	J Guimarães, L Silva & A Rocha	22°45′26″
Campinas—SP	06/04/1977	Passion fruit ^a	I Sazima & B Amaral	22°54′21″
Joanópólis—SP	03/1992	-	F Sileira	22°55′52″
Jundiaí—SP	27/10/1976	-	E Oliveira	23°10′17″
Rolândia—PR	01/23/1980	Soybean ^b	AR Panizzi	23°18′35″
Jundiaí do Sul—PR	10/06/1986	_	-	23°26′13″
Londrina—PR	03/01/1981	Soybean ^b	AR Panizzi	23°18′37″
Cantareira—SP	-	-	-	23°24′23″
Arapongas—PR	-	-	-	23°25′08″
Barueri—SP	11/1965	-	K Lenko	23°31′09″
Guaianazes—SP	02/1950	-	M Carrera	23°34′48″
São Paulo—SP	16/05/1986	-	L Buckup	23°39′02″
Sto. André—SP	02/1962	-	L Stowbunenko	23°39′50″
S. Bern. do Campo—SP	11/1959	-	W Bokermann	23°45′29″
Terra Boa—PR	12/10/1975	_	-	23°45′36″
Pitanga—PR	-	-	-	24°43′25″
Ponta Grossa—PR	11/1938	-	Camargo	25°07′50″
Al. Tamandaré—PR	04/1983-09/1984	Bracatinga (tree) ^c	EC Costa	25°21′30″
Curitiba—PR	03/18/1966	-	Oliveira & Graf	25°28′54″

Table 3 Locations, dates, and plants on where *Euschistus cornutus* were collected in South and Southeast Brazil [data based on records from insect collections at Embrapa Soybean, Embrapa Wheat, Federal University of Paraná (UFPR), Federal University of Rio Grande do Sul (UFRGS), and Zoobotanical Foundation of Rio Grande do Sul State (FZB)].

Table 3 (continued)

Location	Date (month/day/year or month/year)	Host plant	Collector	Latitude
Foz do Iguaçu—PR	07/12/1966	_	_	25°32′49″
Capanema—PR	03/27/2002	Soybean ^b	WA Perez	25°40′19″
Fco. Beltrão—PR	12/30/2014	Soybean ^b	T Lucini	26°04′52″
Fco. Beltrão—PR	12/30/2014	Solanum atropurpureum L.	T Lucini	26°04′52″
Fco. Beltrão—PR	12/30/2014	Hybanthus bigibbosus (St. Hil.) Haffl.	T Lucini	26°04′52″
Chapecó—SC	03/09/1981	Soybean ^b	AR Panizzi	27°05′47″
Guatambú—SC	12/2003–12/2004	Wild vegetation	FV Baldo	27°05′ 50″
Derrubadas—RS	10/2003–05/2005	Wild vegetation	LS Schmidt & A Barcellos	27°08′44″
Itapiranga—SC	01/09/1953–01/1954	-	-	27°10′08″
Marcelino Ramos-RS	11/1940	-	-	27°27′43″
Sertão—RS	29/11/2007	-	PRVS Pereira	27°59′26″
Lagoa Vermelha—RS	29/10/1988	-	JAM Fernandes	28°12′48″
Passo Fundo—RS	03/10/1981	Soybean ^b	AR Panizzi	28°15′46″
Passo Fundo—RS	11/07/2008	Wheat ^d	PRVS Pereira	28°15′46″
Passo Fundo—RS	03/23/2016	Black jack ^e	AR Panizzi	28°15′46″
Jóia—RS	12/2007–04/2009	Different crops	MAF Agüero	28°50′47″
Agudo—RS	24/04/1975	-	EV Jann	29°38′07″
Montenegro-RS	08/10/2009	-	YEA Gadelha	29°41′17″
Triunfo—RS	05/02/2003	-	MG Araújo & A Barcellos	29°56′34″
Barra do Quaraí—RS	03/2003–01/2004	Wild vegetation	PRS Bunde	30°10′25″
Caçapava do Sul—RS	04/2003–04/2005	Wild vegetation	PRS Bunde	30°32′13″
Canguçu—RS	04/2003-04/2004	Wild vegetation	PRS Bunde	31°05′07″

^a Passiflora edulis Sims.

^b Glycine max (L.) Merrill.

^c *Mimosa scrabella* Benth.

^d Triticum sativum L.

^e Bidens pilosa L.

(Table 3). The most common cultivated host plant was soybean. Along with the observation of *E. cornutus* on the solanaceous *S. atropurpureum* in Francisco Beltrão as referred, several specimens of *E. heros* were also observed on this last plant. Apparently, stink bugs on the genus *Euschistus* like to feed on solanaceous plants; Medeiros & Megier (2009) reported *E. heros* feeding on fruits of three species of solanaceous plants in Rio Grande do Sul state.

In conclusion, results of these laboratory studies with nymphs and adults of *E. cornutus* coupled with analysis of specimens deposited in insect collections plus field observations suggest that this stink bug has potential to become a pest of soybean and/or of green bean. Despite its high mortality, on these two food sources tested, plus peanut raw, nymphs and adults were able to develop, survive for long period, and to reproduce. The individuals that are able to complete development may form an adapted population to these foods and eventually become pests with time. Because soybean is largely cultivated in the neotropics, it is more likely that *E. cornutus* will move from the wild vegetation and become abundant on this crop. This happening, additional studies will be needed to evaluate its potential impact on grain yield mitigation on this crop.

Acknowledgements We thank Jocélia Grazia (UFRGS), Lúcia Massutti de Almeida (UFPR), and Aline Barcellos Prates dos Santos (FZB – RS) for information on records of the geographical distribution of *E. cornutus*. And two anonymous reviewers for critically reading the manuscript. This study was partially supported by a National Council of Research and Technology of Brazil (CNPq) grant number 471517/2012-7 to A. R. P., and by a scholarship from CAPES (Ministry of Education) of Brazil to T. L. We also thank the Embrapa Unit at Passo Fundo, RS, for support. Approved by the Publication Committee of the Embrapa Wheat, Passo Fundo, RS, Brazil under number 5397/2016.

References

Azambuja R, Degrande PE, Pereira FF (2013) Comparative biology of *Euschistus heros* (F.) (Hemiptera: Pentatomidae) feeding on cotton and soybean reproductive structures. Neotrop Entomol 42:359–365

- Barth MRA, Grazia J (2012) Morfologia comparada da genitália de fêmea de seis espécies de *Euschistus* Dallas (Hemiptera: Pentatomidae). https://www.lume.ufrgs.br/bitstream/handle/10183/64537 /Poster_23786.pdf?sequence=2 Acessed 15 July 2015
- Coombs M (2004) Broadleaf, *Ligustrum lucidum* Aiton (Oleaceae), a late-season host for *Nezara viridula* (L.), *Plautia affinis* Dallas and *Glaucias amyoti* (Dallas) (Hemiptera: Pentatomidae) in northern New South Wales, Australia. Austr J Entomol 43:335–339
- Fehr WR, Caviness CE, Burmood DT, Pennington JS (1971) Stage of development descriptions for soybeans, *Glycine max* (L.) Merrill. Crop Sci 11:929–930
- Froeschner RC (1988) Family Pentatomidae Leach, 1815. the stink bugs. In: Henry TJ, Froeschner RC (eds) Catalog of the Heteroptera, or true bugs, of Canada and the continental United States. EJ Brill, Leiden, pp 544–597
- Harris VE, Todd JW (1981) Rearing the southern green stink bug, *Nezara* viridula, with relevant aspects of its biology. J Ga Entomol Soc 16:203–210
- Jones WA Jr (1979) The distribution and ecology of pentatomid pests of soybeans in South Carolina. PhD thesis, Clemson University, Clemson, SC, p 114
- Jones WA Jr (1985) *Nezara viridula*. In: Singh P, Moore RF (eds) Handbook of insect rearing. Elsevier Sci Publ BV, Amsterdam, pp 339–343
- Jones WA Jr, Brewer FD (1987) Suitability of various host plant seeds and artificial diets for rearing *Nezara viridula* (L.). J Agric Entomol 4:223–232
- Kirkaldy GW (1909) Catalogue of the Hemiptera (Heteroptera), vol. I. Cimicidae. Felix L. Dames Ed., Berlin, p 392
- Medal J, Smith T, Fox A, Santa Cruz A, Poplin A, Hoedges A (2012) Rearing the brown marmorated stink bug *Halyomorpha halys* (Heteroptera: Pentatomidae). Fla Entomol 95:800–802
- Medeiros L, Megier GA (2009) Ocorrência e desempenho de *Euschistus heros* (F.) (Heteroptera: Pentatomidae) em plantas hospedeiras alternativas no Rio Grande do Sul. Neotrop Entomol 38:459–463
- Mendonza AC, da Rocha ACP, Parra JRP (2016) Lyophilized artificial diet for rearing the Neotropical *Euschistus heros* (Hemiptera: Pentatomidae). J Insect Sci 16:1–9
- Meneguin AM, Rossini MC, Panizzi AR (1989) Desempenho de ninfas e adultos de *Euschistus heros* (F.) (Hemiptera: Pentatomidae) em frutos verdes de amendoim-bravo *Euphorbia heterophylla* (Euphorbiaceae) e em sementes e vagens de soja. Res Congr Bras Entomol 12 1:43

- Panizzi AR, Mourão AP (1999) Mating, ovipositional rhythm and fecundity of *Nezara viridula* (L.) (Heteroptera: Pentatomidae) fed on privet, *Ligustrum lucidum* Thunb., and on soybean, *Glycine max* (L.) Merrill fruits. An Soc Entomol Brasil 28:35–40
- Panizzi AR, Rossi CE (1991) The role of *Acanthospermum hispidum* in the phenology of *Euschistus heros* and of *Nezara viridula*. Entomol Exp Appl 59:67–74
- Panizzi AR, Corrêa BS, Gazzoni DL, Oliveira EB, Newman GG, Turnipseed SG (1977) Insetos da soja no Brasil. Embrapa-Cnpso, Londrina, Tec Bol 1:20
- Panizzi AR, Vivan LM, Corrêa-Ferreira BS, Foerster LA (1996) Performance of southern green stink bug (Heteroptera: Pentatomidae) nymphs and adults on a novel food plant (Japanese privet) and other hosts. Ann Entomol Soc Am 89:822–827
- Panizzi AR, Bueno AF, Silva FAC (2012) Insetos que atacam vagens e grãos. In: Hoffmann-Campo CB, Corrêa-Ferreira BS, Moscardi F (eds) Soja: manejo integrado de insetos e outros artrópodes-praga. Embrapa Editora, Brasília, pp 335–398
- Pinto SB, Panizzi AR (1994) Performance of nymphal and adult *Euschistus heros* (F.) on milkweed and on soybean and effect of food switch on adult survivorship, reproduction and weight gain. An Soc Entomol Brasil 23:549–555
- R Development Core Team (2014) R: A language and environment for statistical computing. R foundation for statistical computing, Vienna, Austria
- Rolston LH (1982) A revision of *Euschistus* Dallas subgenus *Lycipta* Stål (Hemiptera: Pentatomidae). Proc Entomol Soc Wash 84:281–296
- Sailer RI (1952) A technique for rearing certain Hemiptera. USDA Dept Agric, Bur Ent, PI Quarantine, Gainesville, p 5
- Saluso A, Xavier L, Silva FAC, Panizzi AR (2011) An invasive pentatomid pest in Argentina: Neotropical brown stink bug, *Euschistus heros* (F.) (Hemiptera: Pentatomidae). Neotrop Entomol 40:704–705
- Silva CC, Laumann RA, Blassioli MC, Pareja M, Borges M (2008) Euschistus heros mass rearing technique for the multiplication of Telenomus podisi. Pesq Agropec Bras 43:575–580
- Silva FAC, Calizotti GS, Panizzi AR (2011) Survivorship and egg production of phytophagous pentatomids in laboratory rearing. Neotrop Entomol 40:35–38
- Villas Bôas GL, Panizzi AR (1980) Biologia de *Euschistus heros* (Fabricius, 1798) em soja [*Glycine max* (L.) Merrill]. An Soc Entomol Brasil 9: 105–113