COMPOSITION, HOT-WATER SOLUBILITY OF ELEMENTS AND NUTRITIONAL VALUE OF FRUITS AND LEAVES OF YERBA MATE

Composição, solubilidade de elementos em água quente e valor nutricional de frutos e folhas de erva-mate

Julierme Zimmer Barbosa¹, Leandro Moraes Zambon², Antonio Carlos Vargas Motta², Ivar Wendling³

ABSTRACT

Yerba mate leaves are the most studied and used parts of the tree, while fruits have been little investigated as to their elemental composition. The objective of this study was to characterize the composition, the hot-water solubility of the elements and the nutritional value of yerba mate (*Ilex paraguariensis* St. Hill) fruits and leaves. Both fruits and leaves were collected from four yerba mate provenances (cities of Cascavel, Quedas do Iguaçu and Ivaí in Paraná state and Barão de Cotegipe in Rio Grande do Sul state) 17 years of age, grown in the city of Pinhais, Paraná state, Brazil. The total and hot water-soluble contents of 22 and 20 elements, respectively, were determined. The elemental composition of the fruits presented the following decreasing order: C, K, N, Mg, Ca, P, Al, Na, Zn, Mn, Fe, Ba, Cu, Ni, Mo, Pb, Cr, As, Co, Ag, V and Cd. For the leaves the decreasing order was: C, N, K, Ca, Mg, P, Al, Mn, Na, Fe, Zn, Ba, Cu, Ni, Pb, Cr, Mo, As, Co, Ag, V and Cd. It was found than 2 to 8 elements in the fruit presented greater water solubility than in the leaves. In case of consumption via infusion of the fruits or leaves, there would be nutritive value for K, Mg, P, Mn, Cr, Mo, Cu and Zn, while consumption of capsules would have nutritive value only for Mn via the leaves. In general, the fruits have more distinct elemental composition, hot-water solubility and nutritional value than yerba mate leaves.

Index terms: Ionome; heavy metals; medicinal plants.

RESUMO

As folhas erva-mate são as partes mais estudadas e mais utilizadas para o consumo, enquanto os frutos são pouco estudados quanto à composição elementar. Assim, neste estudo, objetivou-se caracterizar a composição, a hidrossolubilidade dos elementos e o valor nutricional de frutos e folhas de erva-mate (*Ilex paraguariensis* St. Hill). Foram coletados frutos e folhas de árvores de quatro procedências de erva-mate (Cascavel, Quedas do Iguaçu, Ivaí estado do Paraná e Barão de Cotegipe do estado do Rio Grande do Sul) com 17 anos, cultivadas na cidade de Pinhais, estado do Paraná, Brasil. Foram determinados os teores totais e hidrossolúveis em água quente de 22 e 20 elementos, respectivamente. A composição elementar dos frutos apresentou a seguinte ordem decrescente: C, K, N, Mg, Ca, P, Al, Na, Zn, Mn, Fe, Ba, Cu, Ni, Mo, Pb, Cr, As, Co, Ag, V e Cd. Já, para as folhas, a ordem decrescente foi: C, N, K, Ca, Mg, P, Al, Mn, Na, Fe, Zn, Ba, Cu, Ni, Pb, Cr, Mo, As, Co, Ag, V e Cd. Verificou-se que 2 de 8 elementos apresentaram maior hidrossolubilidade nos frutos que nas folhas. Caso a infusão dos frutos ou das folhas fosse consumida, teria valor nutritivo para K, Mg, P, Mn, Cr, Mo, Cu e Zn, enquanto o consumo de cápsulas contribuiria apenas para o Mn via folhas. Em geral, os frutos têm composição, solubilidade de elementos em água quente e valor nutricional diferente das folhas de erva-mate.

Termos para indexação: Ionoma; metais pesados; plantas medicinais.

INTRODUCTION

Yerba mate (*Ilex paraguariensis* St. Hill) is a tree native to the austral region of South America, being primarily found in the south of Brazil, in the north of Argentina, in Paraguay and in Uruguay (Bastos et al., 2007). Currently, Brazil is the largest producer of yerba mate, and the state of Rio Grande do Sul is the leading yerba mate producer (51.5%), followed by Paraná (37.9%), Santa Catarina (9.8%) and Mato Grosso do Sul (0.7%) (Instituto Brasileiro de Geografia e Estatística-IBGE, 2014).

In the countries of origin the most traditional forms of consuming yerba mate are in hot or cold infusions, regionally called *chimarrão* (mate) and *tererê*. The *chimarrão*, the most widely utilized form, consists of: putting about 50 g of yerba mate preparation (70% leaves and 30% stems) in a calabash gourd; adding hot water and drinking the infusion through a utensil called the *chimarrão* straw. But, *tererê*, which is similar to *chimarrão*, is make with infusion in cold water. Industrialized drinks on a large scale and food supplements have also been made from leaves and stems of yerba mate (Heck; Mejia, 2007). In

¹Universidade Federal do Paraná/UFPR – Rua dos Funcionários – n. 1540 – 80035-050 – Curitiba – PR – Brasil – barbosajz@yahoo.com.br ²Universidade Federal do Paraná/UFPR – Curitiba – PR – Brasil

³Empresa Brasileira de Pesquisa Agropecuária/Embrapa – Embrapa Florestas – Colombo – PR – Brasil Received in may 21, 2015 and approved in october 5, 2015

addition, the pharmaceutical and cosmetic industries utilize yerba mate in the making of cosmetics and medicines (Burris et al., 2012).

According to the compilations of Heck and Mejia (2007) and Burris et al. (2012), the main biomolecules present in yerba mate, which have human health value are, polyphenols, xanthines, caffeoyl derivates and saponins. Those compounds are interesting, for example, for presenting antioxidant, anti-inflammatory, vasodilator and stimulant action. On the other hand, the knowledge of verba mate elemental composition is also important to humans, keeping in mind that plants contain both classes, essential and toxic elements. Heinrichs and Malavolta (2001) verified that K, Mg and Mn were the majority nutrients ingested with the verba mate infusion (prepared with 70% leaves and 30% stems), being low ingestion of heavy metals. But in terms of contribution to the daily allowances recommended for healthy adults, Bastos et al. (2014) found that the young verba mate leaves infusion contributed especially with Cu and Mn. With regard to heavy metals, in the South American Common Market (MERCOSUL) there is legislation only to establish the maximum contents of As, Cd and Pb allowed in yerba mate, which are of 0.6, 0.4 and 0.6 mg kg⁻¹ (Diário Oficial da União-DOU, 2013).

The leaves are the most studied and most utilized parts of yerba mate, the fruits being little studied and with no utilization in products designed for human or even animal consumption. Yerba mate flowers from October to November and the fruits become ripe between December and May in the producing countries. Immature fruits are green and the ripe present a purplish-red coloration, 7 mm in breadth and containing four seeds. Comparing the studies by Berté et al. (2011) [leaves] and Cogoi et al. (2013) [ripe fruits], it can be found that lower contents of proteins, lipids, fibers, caffeine, theobromine and ash and, higher carbohydrate and moisture content occur in the fruit. Furthermore, Cogoi et al. (2013) investigated the total contents of seven elements essential to humans (K, Ca, Mg, Fe, Cu, Zn and Na). However, studies encompassing the ionome (Baxter et al., 2012) and the nutritional value of yerba mate fruits are scarce in the literature, considering desirable elements (essential or beneficial to plants or animals) and undesirable (with intoxication risk).

Therefore, the objective of this study was to characterize the composition, the hot-water solubility of the elements and nutritional value of fruits and leaves of different yerba mate provenances.

MATERIAL AND METHODS

In 1997, a test of progenies of yerba mate was established in the city of Pinhais (PR) (25°23'12.3" South latitude and 49°07'33.2 West longitude), in the state of Paraná, Brazil. The climate of the region is of the Cfb climate type (Humid subtropical; oceanic climate, without a dry season with temperate summer), according to the Köppen classification, the average minimum temperature is 16.2 °C and maximum is 25.9 °C. Since the establishment of the herbal garden, the plants have grown in the full sunshine. The physical and chemical attributes of the soil (collected in the 0-20 cm layer in March of 2014) of the experimental area are in Table 1 and were analyzed according to the methodologies reported by Empresa Brasileira de Pesquisa Agropecuária-Embrapa (2011).

After 17 years; in March 2014, trees (progeny) of four provenances were selected: namely – Cascavel, Quedas do Iguaçu, Ivaí from Paraná state and Barão de Cotegipe from Rio Grande do Sul state. On two female plants of each provenance, both mature leaves and fruits were collected from the middle third of the crown and in all directions (north, south, east and west). The samples were washed with deionized water and dried in an oven at 65 °C for 96 h. Later, leaves and fruits were ground with a Wiley mill and passed through a 1 mm sieve.

Table 1: Soil chemical and physical attributes (0-20 cm) of the experimental area.

pН	Ca ²⁺	Mg^{2+}	K^+	Al^{3+}	H+Al	CEC	Base saturation	OC	Р	Sand	Silt	Clay
CaCl ₂			(cmol	_c dm ⁻³)			%	(g dm ⁻³)	(mg dm-3)		%	
4.2	4.0	2.2	0.13	1.8	6.2	12.5	50.6	30	10	41	22	37
Fe	Mn	Cu	Zn	Pb	V	Cr	As	Ni	Со	Cd	Mo	Ag
					(mg o	lm ⁻³)				(μg dm ⁻³)
77	11	1.3	1.0	1.2	0.25	0.13	0.11	0.09	0.07	6.6	4.8	1.4

pH (CaCl₂ 0.01 mol L⁻¹); Ca²⁺, Mg²⁺, Al³⁺ (extracted with KCl 1mol L⁻¹); H⁺ + Al³⁺ (calcium acetate 0.5 mol L⁻¹ extraction); organic carbon (OC) (volumetric method by potassium dichromate); K⁺, P, Mn, Fe, Cu and Zn (Mehlich-1 extraction; soil:solution ratio 1:10), Pb, V, Cr, As, Ni, Co, Cd, Mo and Ag (Mehlich-1 extraction; soil:solution ratio 1:5); sand, silt and clay (method hydrometer).

Ciênc. Agrotec., Lavras, v. 39, n. 6, p. 593-603, nov./dez., 2015

The C and N contents in the leaves and fruits were determined by dry combustion with nonmetal element analyzer (Elementar, Vario EL III), using about 15 mg of ground plant material. For analysis of the other elements the Martins and Reissmann (2007) adapted methodology was used. About 2 g of ground plant material were ashed in porcelain crucibles in muffle furnace under 500 °C for 4 hours. After cooling of the crucibles, the ash was digested with 3 mol L⁻¹ HCl and the crucibles remained in the muffle at 500 °C for 4 more hours, after 10-ml of 3 mol L-1 HCl were then added and the crucibles remained for 10 minutes on a hot plate at 70 °C. After this period, the digestion solutions were filtered in filter paper (pore diameter 8 µm) and the extracts collected in 50-ml volumetric flasks. To gauge the volumetric flasks, deionized water was used. In the obtained extracts the following were determined: K and Na with flame emission spectrometer (Digimed, MD-62); P with UV-VIS spectrometer (Bel Photonics, SP2000), colorimetry via ammonium molybdate-vanadate; Ca, Mg, Fe, Mn, Zn, Cu, and Al with atomic absorption spectrometer (Varian, AA240FS) and Mo, Ni, Co, Pb, Ag, Cd, As, Ba, Cr and V with optical emission spectrometer with inductively coupled plasma (ICP-OES) (Varian, 720-ES). Each sample was analyzed in duplicate.

For obtaining the water-soluble elements of the samples, infusion in hot water was performed. In 100ml porcelain crucibles 10 g of the material were added and then 80-ml of deionized water at 100 °C. After 3 minutes, the extract was filtered in filter paper (pore diameter 21 µM). A 20-ml aliquot of the filtered extract was transferred to a porcelain crucible, which was placed on a hot plate (70 °C) until the filtrate was completely evaporated. Next, the residue was subjected to digestion in a muffle and to ash solubilization with 3-mol L⁻¹ HCl according to the methodology described for the analysis of the total contents of elements. In the extracts obtained, K and Na were determined by flame spectrophotometry, P by colorimetry via ammonium molybdate-vanadate; Ca, Mg, Fe, Mn, Zn, Cu and Al by atomic absorption and Mo, Ni, Co, Pb, Ag, Cd, As, Ba, Cr and V by ICP-OES. Each sample was analyzed in duplicate. On the basis of the total contents and the water-soluble contents, the water-soluble fraction of each element was calculated.

All the determined elements, with the exception of C, were summed to obtain the ionome of the leaves and fruits of the four yerba mate provenances. On the other hand, on the basis of the total contents and the water-soluble fraction of each element, the content of the element in the infusion of 50 g of leaves or fruits was calculated. Additionally, on the basis of the total contents, the content of the element in 500 mg

of leaves or fruits was calculated. The amount of 50 g and 500 mg was chosen for effect of standardization, because they are equivalent to the average consumption of yerba mate preparation via *chimarrão* (Heck; Mejia, 2007) and to the content in one capsule, respectively. With the content (mean of the four provenances) the contribution of each element to the indexes of recommended dietary allowances (RDA) and tolerable upper intake (TUI), established internationally (Who, 1996; Institute of Medicine-IOM, 2001; Food Standards Agency-FSA, 2003; Scher, 2012) was determined. There are no data on the acceptable intake for humans only for the element Ag, so the value utilized refers to the sum of the average intake of Ag with the standard deviation $(27 + 17 = 44 \ \mu g \ day^{-1})$ (Hamilton; Minski, 1973).

RESULTS AND DISCUSSION

The dry matter (DM) weight of 100 leaves ranged from 18.3 to 25.0 g and the DM of 100 fruits ranged from 4.3 to 5.1 g (Figure 1A). This result corroborates visual inspection, since leaves are larger than fruits. The Quedas do Iguaçu showed to be the heaviest leaves among the four provenances studied.

The ionome from the two evaluated plant tissues varied among the provenances. Barão de Cotegipe presented greater ionome in leaves than fruits, while the ionome of leaves and fruits from Cascavel. Ivaí and Ouedas do Iguacu provenances presented higher variation (Figure 1B). In general low yerba mate leaf ionome values were found $(32-37 \text{ g kg}^{-1})$. These values were below the range of values [40-72 g kg-1; sum of total N, P, K, Ca, Mg, Fe, Mn, Cu, B, Zn and Al] observed by Reissmann, Radomski and Quadros (1999), who studied yerba mate plants from seven localities of the state of Paraná. Growing in full sun may have been one of the factors responsible for the low ionome values in our study. In this sense, Caron et al. (2014) noted that the sum of N, P, K, Ca, Mg and Fe in the yerba mate leaves grown under full sun was lower (43 g kg^{-1}) than in the shaded growing (60 g kg⁻¹). This can occur due to the yerba mate not being found, natively, under full sun conditions, thus, this condition would affect the transpiration, physiology and elements utilization by the plants. However, other environmental factors may have contributed to the elemental composition values of mate that were recorded, such as soil fertility, water availability and natural enemies. Specifically with regard to soil fertility, it is worth noting that although it has high acidity, the soil of the field has adequate Ca²⁺ and Mg²⁺ availability (Table 1), which can commonly be related to the presence of 2:1 of the minerals in kaolinitic soils (Silva et al., 2008). Thus, the high Ca^{2+} and Mg^{2+} may affect the absorption of other cations by changing the ionome values. Furthermore, the leaves may have presented low values ionome due to remobilization of some elements from the leaves to the fruit.

In general, the total contents were lower for 9 elements evaluated in the fruits, compared with the leaves, of the yerba mate provenances (Figure 2). In opposition, K content was higher in the fruit than in the leaves. For Mn, Ba, Ca, Fe, Cr and Al the differences ranged between -89% to -41%, while for N, Mg and Ag the differences ranged between -31% to -12%. Despite the wide variation in results, As, Cu, Mo and Na showed the same trend, i.e., lower levels in fruits than in leaves. By contrast, fruits presented K contents between 139 and 64% higher than leaves.

The transportation of metals to fruits is generally low in the several species used for human consumption, since in tea (*Camellia sinensis L.*), Kröppl et al. (2012) observed lower Al content in fruits compared with leaves. In coffee, Santos et al. (2009) observed that lower Cu, Zn and Cd content in fruits compared with leaves. The transportation of elements via xylem to fruits is strongly influenced by transpiration and xylem flow volume, since decreased transportation generally occurs in fruits with low values for these attributes (White, 2012). Since transportation via phloem depends on the element mobility, Ca and Mn are known as elements of very poor mobility. Therefore, the low concentration of Ca, Mn, Fe, Ba, Cr, Al and Ag in the fruits may be associated with the low influx to them and the low redistribution by the phloem.

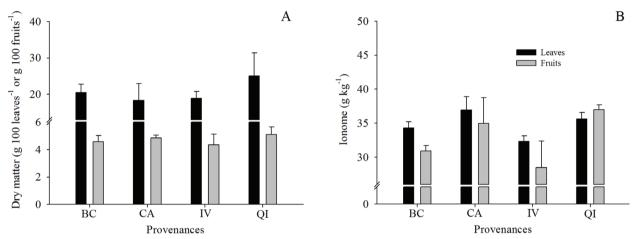


Figure 1: Dry matter (A) and ionome (B) in fruits and leaves of provenances of yerba mate grown at Pinhais-Paraná, Brazil. BC-Barão de Cotegipe; CA-Cascavel; IV-Ivaí; QI-Quedas do Iguaçu. Bars indicate the standard deviation.

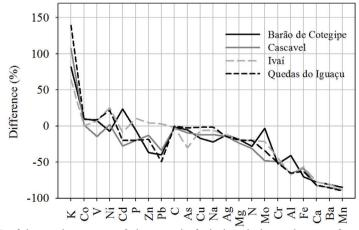


Figure 2: Difference (%) of the total contents of elements in fruit, in relation to leaves of yerba mate grown in the city of Pinhais – Paraná State, Brazil.

Ciênc. Agrotec., Lavras, v. 39, n. 6, p. 593-603, nov./dez., 2015

In contrast, N, P, K and Mg have been regarded as mobile in the majority of cultivated plants. However, the mobile nutrients in the phloem may present reduced transportation when they do not have good remobilization in the source organs (White, 2012). In the case of N and Mg, which showed low levels in yerba mate fruit, the remobilization in source organs to the fruit might have influenced the results, in addition to the carry-over effect via xylem. However, the elements in the leaves are engaged (directly or indirectly) in a series of reactions related to photosynthesis and respiration, whereas the mate fruit seed is the main portion (in terms of dry mass). Thus, differences in the elemental composition can also be an inherent function of each plant organ. Thus, the ratios among transportation of elements (xylem and phloem), remobilization in the source organs and function affect the composition of the fruit, since in verba mate, there appears to be a limit to the entry of various elements into the reproductive organs.

The contents determined of the 22 elements and the C/N ratio of fruits and leaves are found in Table 2. The results obtained point out that the fruits presented lower N contents and little variation in the C contents in relation to the leaves, as well as a high C/N ratio. The highest C/N ratio can be related to the resistant and lignified tissue involving the yerba mate seed, and because fruits contain lower protein values and higher carbohydrate values than leaves (Berté et al., 2011; Cogoi et al., 2013).

Concurrently, the low ionome contents observed in yerba mate leaves (Figure 1B) are mainly related to the macronutrients N and K. Since N and K were the elements that contributed the most to ionome, these nutrients presented less content than that recorded by Reissmann et al. (1999) in a characterization study of the elemental composition in yerba mate leaves. In addition, the Mn also presented low content, but the contents of Ca, Fe, Zn, Cu and Al in the leaves stayed within the range of contents reported by the above mentioned study. The Mo and Co concentrations were in agreement with values under 1 mg kg⁻¹, indicated by Heinrichs and Malavolta (2001). In contrast, Ni stayed above the same value indicating a greater efficiency in its absorption by the yerba mate plant, since the values found in soil were low (Table 1). The Mn, Zn, Ni, Mo and Ba values were those which presented the greatest variations among provenances, indicating that there may be difference in absorption capacity.

Considering heavy metals, only As, Cd and Pb are within the acceptable maximum content established by Brazilian legislation for yerba mate, which are 0.6, 0.4 and 0.6 mg kg⁻¹ (Dou, 2013). We observed that only Pb in the leaves reached the critical level allowed, with 0.61 mg kg⁻¹ in the Quedas do Iguaçu provenance (Table 2). The observed contents for Pb were similar to the 0.3-0.6 mg kg⁻¹ range found by Vulcano, Silveira and Alvarez-Leite (2008) in verba mate leaves, but the values observed were low if compared to the 2.19 mg kg⁻¹ average and range of 0.59 to 4.49 mg kg⁻¹ reported by Jin et al. (2005) for tea leaf samples collected in 17 plantations in China. The same authors concluded that the high Pb content for leaves was the result of the combination of low pH (high acidity - average pH 3.71) and high Pb availability (3.81 mg kg⁻¹). Although the soil acidity was high in this study, the Pb availability was much lower compared to soil used by Jin et al. (2005) (Table 1). On the other hand, the fruits showed a Pb content around 50% lower than in leaves, also below the maximum content reported by Schmidt et al. (2009) in coffee fruits (2.7 mg kg⁻¹). The element Ag is a heavy metal undesirable at high content (Hamilton; Minski, 1973), and in spite of that, it does not possess maximum levels allowed by Brazilian legislation. However, in the yerba mate fruit and leaves contents under 0.22 mg kg⁻¹ were recorded, i.e., content below that permitted for Pb, As and Cd.

The results point out that Ca, Ba, Fe and Al presented hot-water solubility lower or close to 20% in leaves (Figure 3). Therefore, with the exception of Cr, the results point to lower mobility presented earlier (Figure 2). Corroborating the result of this study, Heinrichs and Malavolta (2001), in evaluating industrialized yerba mate samples, report that the elements with lower water-solubility were N, Ca and Fe, indicating strong interaction with the organic fraction, that is, N and Fe being in protein formation, while Ca is held in pectates of the cell wall (Koolman; Roehm, 2005). Similarity between Ba and Al has been reported by the literature as to the adsorption capacity in pectates and organic compounds (Metraux; Taiz, 1977; McKenna et al., 2010), which may have influenced the low watersolubility of these elements. However, Cu which also presents a strong interaction with the pectin matrix did not have poor water-solubility in our study (Figure 3) nor in the study by Heinrichs and Malavolta (2001), indicating that for this element the bond becomes weak with infusion in hot-water.

Element	Barão de	Cotegipe	Cascavel		Ivaí		Quedas do Iguaçu	
Element	Leaves	Fruits	Leaves	Fruits	Leaves	Fruits	Leaves	Fruits
C/N	30.4±2.0	41.7±2.7	31.1±1.8	43.9±2.4	35.6±2.2	43.8±2.8	30.0±1.9	37.3±2.4
C (g kg ⁻¹)	472±11	462±7	496±9	480±10	477±12	470±8	469±14	467±9
N (g kg ⁻¹)	15.51±1.5	11.14±0.9	15.88±1.1	10.94±0.7	13.38±0.9	10.72±0.6	15.64±1.2	12.50±1.0
K (g kg ⁻¹)	7.89±0.74	14.37±0.55	9.18±0.91	19.05±3.6	7.44±0.89	12.24±3.4	8.21±0.93	19.6±0.71
Ca (g kg ⁻¹)	5.77±0.34	1.31±0.29	6.56±0.25	1.13±0.13	6.80±0.22	1.52±0.40	6.51±0.45	1.17±0.09
Mg (g kg ⁻¹)	2.71±0.01	2.20±0.15	2.71±0.01	2.07 ± 0.06	2.72±0.01	2.20±0.09	2.73±0.02	2.19±0.01
P (g kg ⁻¹)	1.64±0.52	1.55±0.10	1.98±0.94	1.58±0.35	1.53±0.18	1.59±0.21	2.12±0.24	1.70±0.19
Fe (mg kg ⁻¹)	54.1±2.5	15.9±2.4	47.8±1	19.7±0.9	49.0±2	21.4±1.5	55.6±3.8	20.7±2.1
Mn (mg kg ⁻¹)	232.6±45	35.1±2.2	159.9±80	18.3±11	129.0±42	14.8±2.1	157.7±27	16.3±3.8
Zn (mg kg ⁻¹)	56.6±30	35.7±6.2	28.2±2.6	24.5±2.3	24.9±4.9	26.1±7.4	33.3±0.9	27.2±2.9
Cu (mg kg ⁻¹)	7.7±0.6	6.5±1	7.2±0.9	6.3±0.3	8.2±1.3	7.6±0.4	7.7±0.4	7.7±0.5
Ni (mg kg ⁻¹)	2.15±0.07	1.99±0.13	1.01±0.46	1.03±0.20	1.12±0.14	1.41±0.17	1.29±0.31	1.58±0.09
Mo (mg kg ⁻¹)	0.35±0.06	0.29±0.10	0.82±0.52	0.43±0.14	0.42±0.02	0.33±0.01	0.48±0.01	0.32±0.01
Co (mg kg ⁻¹)	0.25±0.02	0.27±0.01	0.25±0.01	0.25±0.02	0.26±0.03	0.26±0.01	0.23±0.01	0.25±0.02
Na (mg kg ⁻¹)	224±43	174±43	310±11	273±12	423±23	397±21	372±19	366±20
Al (mg kg ⁻¹)	357±2.5	211±111	303±147	104±37	267±7	87±10	351±49	121±38
Ba (mg kg ⁻¹)	55.4±19	10.6±0.6	28.3±2.8	4.29±0.2	42.8±1.1	8.2±2.8	28.1±7.8	3.9±1.28
Pb (mg kg ⁻¹)	0.56 ± 0.08	0.34±0.10	0.49±0.02	0.33±0.15	0.45±0.16	0.46±0.14	0.61±0.18	0.31±0.10
Cr (mg kg ⁻¹)	0.56±0.12	0.27±0.02	0.63±0.09	0.32±0.4	0.48±0.05	0.27±0.01	0.57±0.05	0.28±0.01
As (mg kg ⁻¹)	0.34±0.16	0.32±0.12	0.22±0.12	0.19±0.08	0.48±0.18	0.33±0.11	0.39±0.16	0.38±0.16
Ag (mg kg ⁻¹)	0.22±0.02	0.20±0.02	0.22±0.01	0.19±0.01	0.22±0.01	0.20±0.01	0.22±0.01	0.18±0.01
V (mg kg ⁻¹)	0.17±0.01	0.18±0.01	0.20±0.05	0.17±0.01	0.16±0.01	0.17±0.01	0.16±0.02	0.18±0.01
Cd (mg kg ⁻¹)	0.12±0.02	0.16±0.01	0.13±0.03	0.10±0.01	0.12±0.02	0.11±0.02	0.14±0.01	0.11±0.02

Table 2: Total content of elements (mean \pm standard deviation) in leaves and fruits of provenances of yerba mate grown at Pinhais – Paraná, Brazil.

In general, it was found that Fe and Al had greater hot-water solubility in fruits than in leaves, being that Ca, Zn, Mo, Pb, Ag and Cd presented similar behavior, but with variation between provenances (Figure 3). The higher solubility of elements in the fruit indicates that they are accumulated in more labile forms in the fruit. These results must have a relation to the yerba mate fruits containing lower protein, fat, fiber, caffeine and theobromine content and higher carbohydrate content as compared to leaves (Berté et al., 2011; Cogoi et al., 2013). In proteins, N, S, P, Fe, Zn and Se are the quantitatively most important elements, for being part of the protein structure, but the charge residues in the chemical groups of proteins also enable the retaining of elements (Koolman et al., 2005). Karak and Bhagat (2010) reported that polyphenols were another group of biomolecules capable of retaining elements, especially metals. In this sense, lower protein and polyphenol content could reduce the bond strength of some elements, making these elements more water soluble in yerba mate fruits. In addition, the high solubility of some elements in the fruit could be related to the presence of free elements in the pulp or for easy extraction forms, being more easily removed by hot water.

In general, the contribution of the infusion of fruits and leaves to the RDA ranged from 116 to 0.92%, while for the TUI index, the contribution varied between 12.46 and 0.38% (Table 3). Among the five elements required in larger quantities (K, Na, Ca, Mg, and P), three of them (K, Mg, and P) might be supplied by fruit and leaf infusions, varying between 18.1 and 8.7% of necessity. Similarly, Bastos et al. (2014) indicated the same three elements from young yerba mate leaves as the highest contributors to the daily intake.

In relation to those elements required in small quantities Mn, Cr, Mo, Cu, Zn and Fe stand out and for the infusion of leaves presented 116, 60, 29, 27.8, 6.1 and 1.2% of contribution to the RDA, while with the infusion of the fruits, the contribution was 22, 36, 33, 20, 8.3 and 1.9%, respectively (Table 3). The results reported by Heinrichs and Malavolta (2001) with verba mate preparation for chimarrão (70% leaves and 30% of stems) indicate contribution above the RDA for Mn. However, this was based on leaves with low Mn contents (129-232 mg kg⁻¹) (Table 2). Reissmann et al. (1999) found wide variation in the Mn content (346-3330 mg kg⁻¹) in samples of yerba mate leaves from seven places in the state of Paraná, Brazil. Thus, in leaf samples with high Mn levels, greater attention should be paid to the contribution to the daily intake rates, especially with TUI index. Hope et al. (2006) found that in the infusion of black tea leaves Mn content is commonly found exceeding the RDA value, and in some cases even exceeding the TUI. The low contribution of fruits to the RDA, as compared with leaves, is related to the Mn contents in the fruits being 88% lower than the leaf content (Figure 2). Other studies

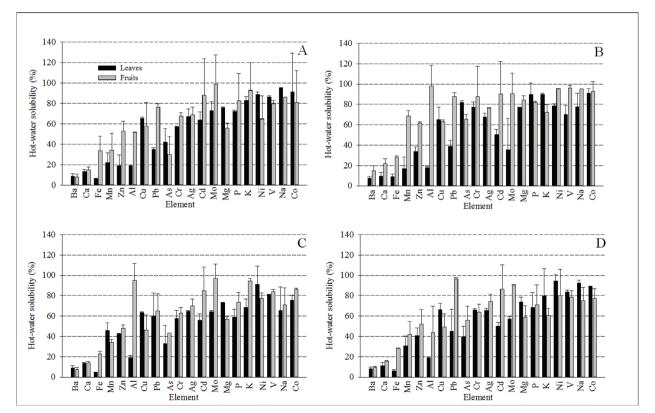


Figure 3: Hot-water solubility (%) of elements in leaves and fruits of provenances of yerba mate grown in Pinhais – Paraná State, Brazil. A = Barão do Cotegipe; B = Cascavel; C = Ivaí; D = Quedas do Iguaçu. Bars indicate the standard deviation.

have pointed out a high contribution from the intake of medicinal plant infusions for the element Cr. Analyzing the infusion of 56 Chinese Pu-erh samples (prepared from black tea leaves), Lv et al. (2013) reported contributions of up to 96% to the daily requirements of Cr. Furthermore, leaf or fruit infusions also contribute to the intake of Mo, Cu and Zn. Thus, with this composition, leaves and fruits could contribute to the high (K, Mg, and P) and low (Mn, Cr, Mo, Cu and Zn) element intake demand by the body.

In the infusion of the leaves, the element with the highest contribution to the TUI was Ba (13%), whereas for fruits, it was Cd (8%) since on the average, the element contribution to the TUI was 5% for leaves and 4% for fruits (Table 3). In a broad review of trace element contents in

black tea preparations, Karak and Bhagat (2010) report that Al, Cd, Pb and F are elements that may have high contribution to the acceptable daily intake. But, the authors point out that in addition to the total contents, it is important to know the speciation of the elements. In time, the heavy metal Ag does not present values considered tolerable by humans, however, using the average daily intake + standard deviation as a reference, we found that the contribution of the infusion of the leaves and fruits was of 16%. Assessing the infusion of the shoots of chamomile species (*Achyrocline* ssp.) of South America, Vitto et al. (2009) found that Al and Ba were the elements which contributed the most via infusion (between 8.5 and 0.5%), however, with null contribution by Ag.

Table 3: Content of elements (mean \pm standard deviation) in the infusion of yerba mate leaves and fruits (mean of provenances) and their contribution to the Recommended Dietary Allowances (RDA) and Tolerable Upper Intake (TUI) indices.

			Leaves		Fruits	
Elements	Index	Value	Hot-water soluble content in 50 g	RDA or TUI contribution	Hot-water soluble content in 50 g	RDA or TUI contribution
				(%)		(%)
\mathbf{K}^{1}	RDA	3500 mg	330±55 mg	9.2±1.6	632±46 mg	18.1±1.3
Na ²	RDA	1300 mg	13±2 mg	1±0.15	12±2.6 mg	0.92 ± 0.2
Ca ²	RDA	1000 mg	38±5 mg	3.8±0.5	10±1.2 mg	1.0±0.12
\mathbf{P}^2	RDA	700 mg	65±17 mg	9.3±2.4	61±2.5 mg	8.7±0.36
Mg^2	RDA	370 mg	64±1 mg	17.0±0.3	37±4.8 mg	10.0±1.3
Fe ²	RDA	14 mg	0.17±0.03 mg	1.2±0.2	0.27±0.01 mg	1.9±0.07
Zn^2	RDA	9 mg	0.55±0.07 mg	6.1±0.8	0.75±0.11 mg	8.3±1.2
Mn^2	RDA	2.0 mg	2.32±0.60 mg	116±30	0.45±0.16 mg	22.5±8
Cu ²	RDA	0.90 mg	0.25±0.01 mg	27.8±1.1	0.18±0.01 mg	20.0±1.1
Mo ²	RDA	45 mg	13±0.6 mg	28.8±1.3	16±1.7 mg	35.6±3.8
Cr ²	RDA	30 mg	18±3.9 mg	60±13	10±2.2 mg	33±7.3
Al ³	TUI	65 mg	3±0.4 mg	4.61±0.62	4.34±1 mg	6.67±1.5
V^2	TUI	1800 mg	7.11±0.2 mg	$0.38{\pm}0.01$	7.61±0.4 mg	0.42 ± 0.02
Co ¹	TUI	1400 mg	11±0.5 mg	0.78 ± 0.04	11±0.7 mg	0.78 ± 0.05
Ba^4	TUI	1300 mg	162±56 mg	12.4±4.3	31±8 mg	2.38±0.62
Ni ³	TUI	1000 mg	62±20 mg	6.2±2	57±6.5 mg	5.7±0.65
Pb ³	TUI	250 mg	11±2 mg	4.40 ± 0.80	14±0.8 mg	5.60±0.32
As ³	TUI	150 mg	8.01±0.6 mg	5.34 ± 0.40	7.37±2 mg	4.91±1.3
Cd ³	TUI	65 mg	3.65±0.27 mg	5.61±0.42	5.14±0.75 mg	7.90±1.1
Ag ⁵	-	44 mg	7.42±0.17 mg	16.86±0.39	7.02±0.20 mg	15.95±0.45

¹Fsa (2003); ² Iom (2001); ³ Who (1996); ⁴ Scher (2012); ⁵There are no data on the intake acceptable to humans, so the indicated value refers to the sum of the average intake of Ag with the standard deviation $(27 + 17 = 44 \ \mu g \ day^{-1})$ according to Hamilton and Minski (1972).

Ciênc. Agrotec., Lavras, v. 39, n. 6, p. 593-603, nov./dez., 2015

The content of elements in 500 mg (equivalent to a common capsule) of leaves or fruits of yerba mate and their contributions to the RDA and TUI indexes are shown in Table 4. The leaves show nutritional value for Mn (4.25% of the RDA), whereas the fruit has no nutritional value. Reissmann et al. (1999) found wide variation in the Mn content (346-3330 mg kg⁻¹) in samples of yerba mate leaves from seven places in Paraná State, Brazil. In this case, the ingestion of a capsule containing 500 mg of leaves with the maximum value obtained by Reissmann et al. (1999) would contribute 83% of the RDA for Mn. This would also apply to black tea leaves, they can reach similar

Mn levels (174-3154 mg kg⁻¹) (Karak; Bhagat, 2010). On the other hand, considering the TUI of elements, only the Ba (1.49%) in the leaves showed a contribution higher than 1% in our study, therefore, an insignificant intake of undesirable elements. Additionally, contribution to the intake Ag was also less than 1%. In contrast, evaluating 125 samples of herbals (involving nine medicinal herbs) marketed in the form of capsules, Caldas and Machado (2004) found negligible intake of Pb, Cd and Hg in most products, except for three samples (total = 15 samples) of horse chestnut (*Aesculus hippocastanum*) which exceeded the tolerable limits.

Table 4: Content of elements (mean \pm standard deviation) in 500 mg of yerba mate leaves and fruits (mean of provenances) and their contribution to the Recommended Dietary Allowances (RDA) and Tolerable Upper Intake (TUI) indices.

			Leaves		Fruits	
Elements	Index	Value	Content in 500 mg	RDA or TUI contribution	Content in 500 mg	RDA or TUI contribution
				(%)		(%)
\mathbf{K}^{1}	RDA	3500 mg	4.09±0.31 mg	0.12±(*)	8.17±1.56 mg	0.23±0.05
Na ²	RDA	1300 mg	0.17±0.04 mg	0.01±(*)	0.15±0.04 mg	0.01±(*)
Ca ²	RDA	1000 mg	3.21±0.19 mg	0.32 ± 0.02	0.64±0.07 mg	0.06±(*)
\mathbb{P}^2	RDA	700 mg	0.91±0.12 mg	0.13 ± 0.02	0.80±0.02 mg	0.11±(*)
Mg^2	RDA	370 mg	1.36±(*) mg	0.37±(*)	1.08±0.02 mg	0.29±(*)
Fe ²	RDA	14 mg	0.03±(*) mg	0.18 ± 0.01	0.01±(*) mg	0.07±(*)
Zn ²	RDA	9 mg	0.02±(*) mg	0.20 ± 0.08	0.01±(*) mg	0.16±0.03
Mn^2	RDA	2.0 mg	0.08±0.02 mg	4.25±1.1	0.01±(*) mg	0.53±0.27
Cu ²	RDA	900 µg	3.85±0.17 μg	0.43 ± 0.02	3.51±0.25 μg	0.39 ± 0.03
Mo ²	RDA	45 mg	0.26±0.09 μg	$0.58{\pm}0.21$	0.17±0.02 μg	0.38 ± 0.07
Cr ²	RDA	30 mg	0.28±0.02 µg	0.93 ± 0.08	0.14±0.01 μg	0.48 ± 0.04
Al ³	TUI	65 mg	0.16±0.02 mg	0.25 ± 0.03	0.07±0.02 mg	$0.10{\pm}0.05$
V^2	TUI	1800 mg	0.09±(*) μg	0.005±(*)	0.09±(*) μg	0.005±(*)
Co ¹	TUI	1400 mg	0.12±(*) μg	0.01±(*)	0.13±(*) μg	0.01±(*)
Ba^4	TUI	1300 mg	19.33±5 μg	$1.49{\pm}0.42$	3.38±1.2 μg	0.26±0.11
Ni ³	TUI	1000 mg	0.70±0.27 μg	0.07 ± 0.02	0.75±0.20 μg	0.08±0.23
Pb ³	TUI	250 mg	0.26±0.02 µg	0.11±(*)	0.18±0.02 μg	0.07±(*)
As ³	TUI	150 mg	0.18±0.04 µg	0.12 ± 0.03	0.15±0.02 μg	0.10±0.02
Cd^3	TUI	65 mg	0.06±(*) μg	0.10±(*)	0.06±0.01 μg	0.09 ± 0.02
Ag ⁵	-	44 mg	0.11±(*) μg	0.25±(*)	0.10±(*) µg	0.22±(*)

¹ FSA (2003); ² IOM (2001); ³ WHO (1996); ⁴ SCHER (2012); ⁵There are no data on the intake acceptable to humans, so the indicated value refers to the sum of the average intake of Ag with the standard deviation $(27 + 17 = 44 \ \mu g \ day^{-1})$ according to Hamilton and Minski (1972). (*) = standard deviation below at 0.001.

CONCLUSIONS

The fruits have a more distinct elemental composition, hot-water solubility of elements and nutritional value than verba mate leaves with variations among provenances depending on the element. In general, the fruits are poor in N, Mg, Mn, Ca, Fe, Ba, Cr, Al and Ag and rich in K in comparison to the leaves. The results indicate greater variability in hot-water solubility of elements, but the solubility of Fe, Al, Ca, Zn, Mo, Pb, Ag and Cd present higher values in fruits that leaves. In terms of nutritional value, the intake of elements with the consumption of the yerba mate leaves and fruit as an infusion would contribute to the diet, especially by K, Mg, P, Mn, Cu, Mo and Cr, since it shows no health risk due to low contribution of undesirable elements. However, it is worth stressing that this remark is only hypothetical, keeping in mind that the fruits are not used in products intended for human or even animal consumption. Lastly, the intake of elements with the consumption of the verba mate leaves in capsule form would contribute to the diet only via Mn.

REFERENCES

BASTOS, D. H. M. et al. Yerba mate: pharmacological properties, research and biotechnology. **Medicinal and Aromatic Plant Science and Biotechnology**, 1(1):37-46, 2007.

BASTOS, M. C. et al. Mineral content of young leaves of yerba mate. **Pesquisa Florestal Brasileira**, 34(77):63-71, 2014.

BAXTER, I. et al. Biodiversity of mineral nutrient and trace element accumulation in *Arabidopsis thaliana*. **PLoS One**, 7(4): e35121 (doi:10.137/journal. pone0035121), 2012.

BERTÉ, K. A. S. et al. Chemical composition and antioxidant activity of yerba-mate (*Ilex paraguariensis* A. St.Hil, Aquifoliaceae) extract as obtained by spray drying. **Journal Agricultural and Food Chemistry**, 59(10):5523-5527, 2011.

BURRIS, K. et al. Composition and bioactive properties of yerba mate (*Ilex paraguariensis* A. St.-Hill.): A review. **Chilean Journal of Agricultural Research**, 72(2):268-274, 2012.

CALDAS, E. D.; MACHADO, L. L. Cadmium, mercury and lead in medicinal herbs in Brazil. Food and Chemical Toxicology, 42:599-603, 2004. CARON, B. O. et al. Biomassa e acúmulo de nutrientes em *Ilex paraguariensis* A. St. Hil. **Ciência Florestal**, 24(2):267-276, 2014.

COGOI, L. et al. Nutritional and phytochemical study of *Ilex paraguariensis* fruits. **Journal of Chemistry**, article ID 750623; 2013.

DIÁRIO OFICIAL DA UNIÃO. RESOLUÇÃO-DOU -RDC nº- 42, de 29 de agosto de 2013.

EMPRESA BRASILEIRA DE PESQUISA AGROPECUÁRIA - EMBRAPA. **Manual de métodos de análise de solo**. 2. ed. Embrapa Solos: Rio de Janeiro. 2011. 225p.

FOOD STANDARDS AGENCY-FSA. Safe upper levels for vitamins and minerals. Expert Group on Vitamins and Minerals. United Kingdom, 2003. 360p.

HAMILTON, E. I.; MINSKI, M. J. Abundance of the chemical elements in man's diet and possible relations with environmental factors. **Science of the Total Environment**, 1(4):375-394, 1973.

HECK, C. I.; MEJIA, E. G. de. Yerba mate tea (*Ilex paraguariensis*): a comprehensive review on chemistry, health implications, and technological considerations. **Journal of Food Science**, 72(9):138-151, 2007.

HEINRICHS, R.; MALAVOLTA, E. Composição mineral do produto comercial da erva-mate (*Ilex paraguariensis* St. Hil.). **Ciência Rural**, 31(5):781-785, 2001.

HOPE, S. J. et al. Influence of tea drinking on manganese intake, manganese status and leucocyte expression of MnSOD and cytosolic aminopeptidase P. **European Journal of Clinical Nutrition**, 60(1):1-8, 2006.

INSTITUTO BRASILEIRO DE GEOGRAFIA E ESTATÍSTICA-IBGE. **Produção agrícola municipal: culturas temporárias e perenes.** Produção Agrícola Municipal, 2013. (40):1-102, 2014.

INSTITUTE OF MEDICINE-IOM. Dietry reference intakes for vitamin A, vitamin K, arsenic, boron, chromium, copper, iodine, iron, manganese, molybdenum, nickel, silicon, vanadium, and zinc. Washington: National Academy Press, 2001. 797p. JIN, C. W. et al. Lead contamination in tea garden soils and factors affecting its bioavailability. **Chemosphere**, 59(8):1151-1159, 2005.

LV, H. P. et al. Contents of fluoride, lead, copper, chromium, arsenic and cadmium in Chinese Pu-erh tea. **Food Research International**, 53(2):938-944, 2013.

KARAK, T.; BHAGAT, R. M. Trace elements in tea leaves, made tea and tea infusion: A review. **Food Research International**, 43(9):2234-2252, 2010.

KOOLMAN, J.; ROEHM, K. H. Color atlas of biochemistry (2nd ed.). Stuttgart, New York: Thieme, 2005. 467p.

KRÖPPEL, M. et al. Differences in aluminium content of various tea powders (black, green, herbal, fruit) and tea infusion. **European Chemical Bulletin**, 1(9):382-386-2012.

MARTINS, A. P. L.; REISSMANN, C. B. Material vegetal e as rotinas laboratoriais nos procedimentos químicoanalíticos. **Scientia Agraria**, 8:1-17, 2007.

MCKENNA, B. A. et al. Effects of Ca, Cu, Al, and La on pectin gel strength: Implications for plant cell walls. **Carbohydrate Research**, 345:1174-1179, 2010.

MÉTRAUX, J. P.; TAIZ, L. Cell wall extension in Nitella as influenced by acids and ions. **Proceedings of the National Academy of Sciences**, 74(4):1565-1569, 1977.

REISSMANN, C. B.; RADOMSKI, M. I; QUADROS, R. M. B. Chemical composition of *Ilex paraguariensis* St. Hil. under different management conditions in seven localities of Paraná state. **Brazilian Archives of Biology and Technology**, 42:187-194, 1999. SANTOS J. S. et al. Evaluation of some metals in Brazilian coffees cultivated during the process of conversion from conventional to organic agriculture. **Food chemistry**, 115(4):1405-1410, 2009.

SCHER - Scientific Committee on Health and Environmental Risks. Assessment of the tolerable daily intake of barium. **European Commission**: Brussels, 2012, p. 13. Available in: http://ec.europa.eu/health/scientific_committees/environmental_risks/docs/ scher_0_161.pdf>. Access in: September. 14, 2015.

SCHMIDT, C. A. P. et al. Concentrações de metais pesados em grãos de café produzidos em lavouras sobre solos originados do basalto e do arenito Caiuá. **Ciência Rural**, 39(5):1590-1593, 2009.

SILVA, V. et al. Variáveis da acidez em função da mineralogia da fração argila do solo. **Revista Brasileira de Ciência do Solo**, 32(2):551-559, 2008.

VITTO, L. et al. Major and trace elements contents in crude drug and infusions of two South American species of Achyrocline (Asteraceae) named "Marcelas". Latin American Journal of Pharmacy, 28(4):552-559, 2009.

VULCANO, I. R. C.; SILVEIRA, J. N.; ALVAREZ-LEITE, E. M. Teores de chumbo e cádmio em chás comercializados na região metropolitana de Belo Horizonte. **Brazilian Journal of Pharmaceutical Sciences**, 44(3):425-431, 2008.

WHO - World Health Organization. **Trace elements in** human nutrition and health. Geneva: WHO Library, 1996. 360p.

WHITE, P. J. Ion uptake mechanisms of individual cells and roots: short-distance transport. In: MARSCHNER, P. (ed.). **Marschner's mineral nutrition of higher plants**. Ed. 3. Elsevier Science, 2012. p.7-47.