Revista Brasileira de Ciência do Solo

Division - Soil Processes and Properties | Commission - Soil Biology

Biological Soil Properties in Integrated Crop-Livestock-Forest Systems

Paula Camylla Ramos Assis^{(1)*}, Luís Fernando Stone⁽²⁾, André Luís Rodrigues da Silveira⁽¹⁾, Janaína de Moura Oliveira⁽¹⁾, Flávio Jesus Wruck⁽²⁾ and Beáta Emöke Madari⁽²⁾

⁽¹⁾ Universidade Federal de Goiás, Departamento de Solo e Água, Programa de Pós-Graduação em Agronomia, Goiânia, Goiás, Brasil.

⁽²⁾ Empresa Brasileira de Pesquisa Agropecuária, Embrapa Arroz e Feijão, Santo Antônio de Goiás, Goiás, Brasil.

ABSTRACT: Currently, agricultural productivity and sustainable development are the desired bases for the creation of production systems. Farming for greater production and the efficient use of soil resources are at the core of modern systems. However, the way in which agricultural management and practices can change soil quality has become increasingly important. The aim of this study was to detect changes in soil biological properties caused by implementation of the integrated crop-livestock-forest system (iCLF) and to identify the properties suitable for detecting changes in soil biological quality. Soil samples were collected from the 0.00-0.10 m layer in Nova Canaã do Norte, MT, Brazil, and Cachoeira Dourada, GO, Brazil, in areas of the iCLF with 1 (iCLF1) or 3 (iCLF3) eucalyptus rows and in areas of recovered and degraded pasture. In Cachoeira Dourada, in the iCLF1, samples were taken in the tree row and at 2.5, 5.0, and 10.0 m from this row. In Nova Canaã in the iCLF3, samples were taken in the center row and at 3.0, 6.0, 9.0, and 12.0 m from this row. In Cachoeira Dourada, samples were taken in the center row and at 1.5, 3.0, 4.5, 6.0, and 9.0 m from this row. All samples had five replicates. In Nova Canaã, the iCLF1 caused less disturbance in the microbial population than the degraded pasture, which was evidenced by the lower metabolic quotient and basal respiration. The sampling position in relation to the tree row had little effect on comparison of the iCLF with the degraded pasture in regard to soil biological properties. Carbon and N of the microbial biomass and the microbial quotient were the best properties for differentiating the iCLF from the degraded pasture. ICLFs have not yet led to improvements in soil biological quality in relation to the degraded pasture.

Keywords: soil biological quality, soil management, degraded pasture.

* Corresponding author: E-mail: paulacamyllaramos@gmail.com

Received: May 16, 2016 Approved: January 30, 2017

How to cite: Assis PCR, Stone LF, Silveira ALR, Oliveira JM, Wruck FJ, Madari BE. Biological soil properties in integrated crop-livestock-forest systems. Rev Bras Cienc Solo. 2017;41:e0160209. https://doi.org/10.1590/18069657rbcs20160209

Copyright: This is an open-access article distributed under the terms of the Creative Commons Attribution License, which permits unrestricted use, distribution, and reproduction in any medium, provided that the original author and source are credited.



Assis et al. Biological soil properties in integrated crop-livestock-forest systems



INTRODUCTION

In the current Brazilian livestock-raising scenario, degradation of pasture areas, presently comprising about 70 million hectares in the midwestern and northern regions of Brazil, is one of the greatest problems (Embrapa, 2015). In general, pastures have some degree of degradation and the main causes are related to low soil fertility, grazing pressure, and, in some cases, physical impediments (Kluthcouski and Aidar, 2003). Agricultural soil degradation in pastures leads to an increase in the proportion of weeds, gradually decreasing pasture support capacity; however, degradation can also be biological, which considerably reduces the capacity of soils to sustain crop production. In this case, pasture will be replaced by plants with lower nutritional requirement, and even areas devoid of vegetation may arise (Dias-Filho, 2014).

Therefore, agricultural systems that maximize production of food, fiber, energy, and water and that are environmentally less aggressive and more sustainable have become important, even in social aspects. The integrated crop, livestock, and forest system (iCLF) has been an important means for achieving synergism between optimized production and land use and maximized environmental quality in agricultural systems. This system consists of spatial-temporal combination of agriculture, livestock, and forestry, through succession, rotation, or intercropping. Its many possibilities (Balbino et al., 2012) bring several benefits to the farmer and the environment, and it improves physical, chemical, and biological soil conditions. This system is built upon technical foundations that maximize yield and consider environmental and economic sustainability (Alvarenga et al., 2010).

Management of these systems has different and little-known dynamics - time of adoption, adequate animal stocking, and grazing intensity, for example, can change soil biological properties (Souza et al., 2008; 2010). The pasture age component may influence soil biological properties; properties such as total organic carbon, microbial carbon, and microbial quotient may gradually increase, which is important for a sustainable system, while the metabolic quotient property may decrease with pasture age (Muniz et al., 2011). In reforested areas, biological properties have proven to be more sensitive in detecting the impact of different forest plantations on chemical and physical properties (Silva et al., 2009). Increased C and organic matter contents are beneficial and a consequence of plant residue accumulation on the soil surface, and this may contribute to soil aggregation (Salton et al., 2005).

These iCLFs are designed to have a different microbial structure from that of degraded pastures due to the greater diversity of their microbial community. However, the structure of this community is rarely investigated in integrated systems such as the iCLF, especially in the tropics (Lisboa et al., 2014). Thus, little information is available on the effects of increased species diversity on soil biological quality.

The change in soil quality can be detected in the short and long term with the use of soil biological quality indexes, obtained from indicators that describe ongoing changes. The aim of this study was to detect changes in soil biological properties due to conversion of degraded pastures into iCLFs and to identify properties suitable for detecting changes in soil biological quality.

MATERIALS AND METHODS

Changes in soil biological properties after implementation of integrated production systems were evaluated in two areas: Gamada Farm in Nova Canaã do Norte, MT (10° 38' 13" S, 55° 42' 32" W), and Boa Vereda Farm in Cachoeira Dourada, GO (18° 27' 43" S, 49° 35' 58" W). In Nova Canaã do Norte, an iCLF with single-row strips of eucalyptus (iCLF1) and another with triple-row strips of eucalyptus (iCLF3) were evaluated. In both systems, the strips were spaced at 20 m, and plant spacing in the row was 2 m; for the iCLF3, the spacing between tree rows was 3 m. A degraded remnant of the conventional pasture on which the iCLFs were implemented was used as a reference. In Cachoeira Dourada, an iCLF3 with the same spacing between plants

in the row (2 m) and between the tree rows (3 m) (though the strips were spaced at 14 m) and a conventional recovered pasture were evaluated. A degraded conventional pasture was also used as a reference (Figure 1). In both areas, pasture degradation was caused by grazing pressure and low grass yield (*Urochloa brizantha* in Nova Canaã do Norte and *Pennisetum clandestinum* and *U. decumbens* in Cachoeira Dourada), which contributed to soil physical degradation, according to Assis et al. (2015).

In Nova Canaã do Norte, the iCLFs were implemented in 2009 in a clayey *Latossolo Vermelho-Amarelo Distroférrico*, according to the Brazilian System of Soil Classification (Embrapa, 2006), and in Cachoeira Dourada, the iCLF3 was implemented in 2008 in a clayey *Latossolo Vermelho Ácrico* (Embrapa, 2006). Both soils are Oxisols, according to the Soil Taxonomy System (Soil Survey Staff, 2014). Both areas were planted to the species *Eucalyptus urograndis*, which is a hybrid between *E. grandis* W. Hill ex Maiden and *E. urophylla* S. T. Blake. In Nova Canaã, the land has been used for agriculture for more than 10 years; first for cultivation of rice, then soybean, and subsequently pasture with *Urochloa brizantha* (Hochst. Ex A. Rich.) Webster cv. Xaraés. Upon implementation of the iCLFs, in the first year of eucalyptus planting, rice (*Oryza sativa* L.) was grown in no-tillage; in the second and third years, early maturity soybean (*Glycine max* L.) and early maturity rice were grown; and in the third year, corn (*Zea mays* L.) was intercropped with forage (*Urochloa* spp or *Panicum* spp), which was also the case in the fourth year, when beef cattle were introduced with F1 derived from industrial cross-breeding of the Spanish Rúbia Gallega with Nellore.

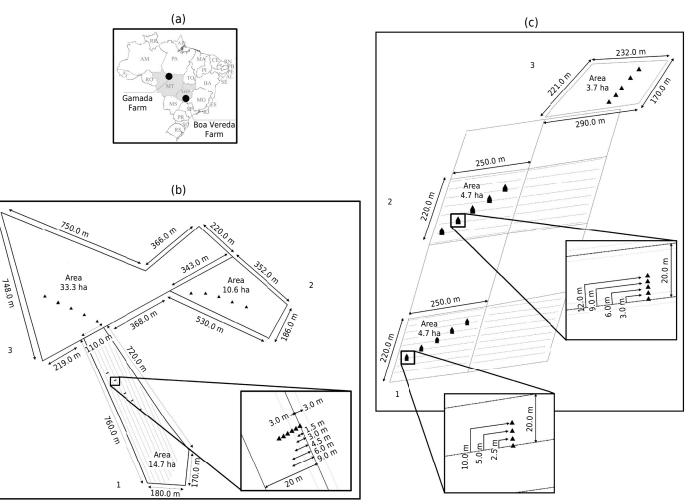


Figure 1. (a) Location of the studied areas; (b) Boa Vereda Farm: 1. area under iCLF with three eucalyptus rows, 2. area under degraded pasture, 3. area under recovered pasture; (c) Gamada Farm: 1. area under ICLF with single eucalyptus row, 2. area under ICLF with triple eucalyptus rows, 3. area under degraded pasture. Source: Assis et al. (2015).

In Cachoeira Dourada, the iCLF3 was implemented in an area that had been in pasture for about 30 years. The soil was harrowed, leveled, limed, and planted to eucalyptus and soybean. In the second year, corn was intercropped with the *U. brizantha* cultivars BRS Piatã and Marandú, and beef cattle (Nellore crosses) were introduced. The recovered pasture consisted of Kikuyu grass (*Pennisetum clandestinum*) and *U. brizantha*. This area was also limed in 2008 and the soil was prepared in the same way as in the iCLF3 for planting *U. brizantha*. The degraded pasture, without liming, consisted of Kikuyu grass (*P. clandestinum*) and *U. decumbens*.

Disturbed soil samples were collected in the 0.00-0.10 m layer in March 2012 to analyze the soil biological properties. In the iCLF1, the samples were taken from the tree row and at 2.5, 5.0, and 10.0 m from this row. In the iCLF3 of Nova Canaã do Norte, the samples were taken from the center row and at 3.0 (outermost row), 6.0, 9.0, and 12.0 m from the row. In Cachoeira Dourada, the samples were taken from the center row and at 1.5, 3.0 (outermost row), 4.5, 6.0, and 9.0 m from this row (Figure 1). Five replicates were taken for each sample. The samples were stored at 4 °C until the biological analyses were performed.

Soil organic carbon (SOC) was determined by the modified Walkley-Black method (Claessen, 1997). Microbial biomass carbon (MBC) and nitrogen (MBN) were determined by the fumigation-extraction method (Vance et al., 1987) and by the Kjeldahl method (Tedesco et al., 1995), respectively. The samples for soil basal respiration (BR) were incubated in an air-conditioned room at 28 °C for 10 days to stabilize the microorganisms; then, hermetically sealed vials with the samples were once more incubated at 28 °C for 7 days for further reading of released CO_2 (Anderson, 1982). The metabolic quotient (qCO_2) was calculated by the ratio between the basal respiration rate (BR) and the MBC (Anderson and Domsch, 1993). The microbial quotient (qMIC) was calculated by the ratio between MBC and SOC (Anderson and Domsch, 1993).

Correlation analyses were performed between each major component and the biological properties studied for the two areas, using principal component analysis (PCA). In addition, PCA biplots were generated for the first and second principal components. All statistical analyses were performed with R 3.0.2 software. The Microsoft Excel 2013 data analysis tool was used to perform the *t* test (α 5 %) to compare the means of the biological properties at each sampling position in the iCLFs and in the recovered pasture with those of the degraded pasture used as reference, and the data analysis tool was also used for the Pearson correlation analysis among the properties.

RESULTS

Nova Canaã do Norte

The graphical representation and correlation indices of the biological properties in the principal components allowed characterization of the properties that most influenced discrimination of the sampling positions in the iCLFs and pasture systems (Figure 2, Table 1). The cumulative variability explained by the first two principal components was 88 %, with the first component explaining 48 % of the total variance and the second 40 %. Microbial biomass C (-0.70), MBN (-0.97), BR (-0.81), and SOC (-0.54) were more correlated with the first principal component, whereas qCO_2 (-0.82) and qMIC (0.84) were more correlated with the second principal component.

Three groups were formed: the first by the degraded pasture, the second by all sampling positions in the iCLF1, and the third by the sampling positions in the iCLF3. MBC, MBN, and qMIC discriminated pasture from the iCLFs at all their sampling positions, while BR, SOC, and qCO_2 discriminated iCL3 from the iCLF1.

The iCLFs provided lower MBC, MBN, and *q*MIC in the soil than the degraded pasture did (Table 2). Soil under pasture had an MBC from 59 to 80 % higher than the iCLF1 and from 87 to 114 % higher than the iCLF3, according to the sampling position. The MBN values were from 233 to 700 % and 111 to 233 % higher, and *q*MIC were from 35 to 70 % and 69 to 118 % higher for the iCLF1 and iCLF3, respectively. These three properties had positive mutual correlation (Table 3).



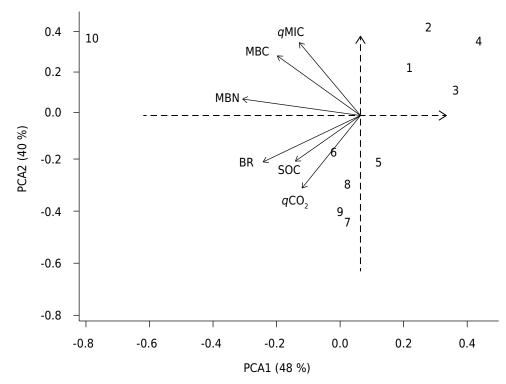


Figure 2. Biplot generated by principal component analysis (PCA) of the biological properties in the 0.00-0.10 m soil layer of the *Latossolo Vermelho Amarelo distroférrico* (Oxisol) subjected to different uses in Nova Canaã do Norte. MT. 1, 2, 3, and 4: iCLF1 and sampling on the tree row and at 2.5, 5.0, and 10.0 m from this row, respectively; 5, 6, 7, 8, and 9: iCLF3 and sampling on the central row and at 3.0, 6.0, 9.0, and 12.0 m from this row, respectively; 10: degraded pasture. MBC: microbial biomass carbon; MBN: microbial biomass nitrogen; BR: soil basal respiration; qCO_2 : metabolic quotient; SOC: soil organic carbon; and qMIC: microbial quotient.

Table 1. Correlation between each principal component and biological properties of the 0.00-0.10
m soil layer in Nova Canaã do Norte, MT, and Cachoeira Dourada, GO

Property ⁽¹⁾	PCA1 ⁽²⁾	PCA2	PCA1 ⁽²⁾	PCA2
	Nova Cana	ã do Norte	Cachoeira Dourada	
MBC (mg kg ⁻¹)	-0.70	0.69	0.99	0.12
MBN (mg kg ⁻¹)	-0.97	0.18	0.98	0.03
BR (mg kg ⁻¹ h ⁻¹ CO ₂)	-0.81	-0.52	0.75	-0.62
qCO ₂ (mg CO ₂ kg ⁻¹ Cmic h ⁻¹)	-0.49	-0.82	-0.24	-0.94
SOC (g kg ⁻¹)	-0.54	-0.51	0.92	-0.34
qMIC (%)	-0.52	0.84	0.49	0.79

⁽¹⁾ MBC: microbial biomass carbon; MBN: microbial biomass nitrogen; BR: soil basal respiration; qCO_2 : metabolic quotient; SOC: soil organic carbon; qMIC: microbial quotient. ⁽²⁾ PCA1: first principal component, PCA2: second principal component.

The soil under the iCLF1 had lower BR and qCO_2 at all sampling positions and lower SOC at 2.5 and 10.0 m from the tree row than the soil under degraded pasture (Table 2), while the iCLF3 showed no difference from the pasture for these variables. In the iCLF1, depending on the sampling position, BR showed a reduction of 89 to 92 % and qCO_2 a reduction of 83 to 87 % compared to the values under pasture. Positive correlations were found between BR and qCO_2 and between BR and MBN (Table 3).

Cachoeira Dourada

Principal component analysis showed that the cumulative variability explained by the first two components was 95 %, with the first component explaining 61 % of the total

Table 2. Microbial biomass carbon (MBC), microbial biomass nitrogen (MBN), soil basal respiration (BR), metabolic quotient (qCO_2), soil organic carbon (SOC) and microbial quotient (qMIC), according to the systems and sampling positions studied in Nova Canaã do Norte, MT, and Cachoeira Dourada, GO, 2012

System	Position ⁽¹⁾	MBC	MBN	BR	qCO ₂	SOC	qMIC
	m	mg kg ⁻¹		mg kg ⁻¹ h ⁻¹ CO ₂	mg CO ₂ kg ⁻¹ MBC h ⁻¹	g kg ⁻¹	%
		Nova Canaã do Norte					
iCLF1	0	439 [*]	12*	0.55*	1.25^{*}	17.34	2.54^{*}
	2.5	442 [*]	12*	0.40*	0.94*	15.57^*	2.85^{*}
	5	390 [*]	5*	0.48*	1.20^{*}	17.27	2.27^{*}
	10	389*	6*	0.39*	1.02^{*}	14.87^{*}	2.67^{*}
iCLF3	0	328*	13*	3.63	10.61	15.75	2.20^{*}
	3	376*	19*	3.60	9.30	16.81	2.29^{*}
	6	329*	12*	3.64	11.08	18.83	1.77^{*}
	9	350*	15^{*}	3.66	9.88	17.50	2.01^{*}
	12	335*	14^{*}	3.67	10.73	18.68	1.84^*
Rec pasture ⁽²⁾		702	40	5.07	7.29	18.19	3.86
		Cachoeira Dourada					
iCLF3	0	658 [*]	8*	1.33	2.01	20.39*	3.24
	1.5	618*	10*	1.27	2.07	21.01^{*}	2.98
	3	651*	10*	1.31	2.03	19.91^*	3.30
	4.5	600*	9*	1.40	2.32	19.95^*	3.04
	6	567*	7*	1.29	2.25	19.77^*	2.89
	9	576*	5*	1.17	2.08	19.89^*	2.90
Rec pasture ⁽²⁾		764*	22	1.90^{*}	2.49*	27.19	2.87
Deg pasture ⁽³⁾		877	32	1.51	1.74	25.78	3.46

⁽¹⁾ In relation to the tree row for the iCLF1 system and in relation to the central tree row for the iCLF3 system. ⁽²⁾ Recovered pasture. ⁽³⁾ Degraded pasture. Means in the columns followed by an asterisk are significantly different from the pasture by the *t* test at 5 %, considering the pasture area as reference.

Table 3. Coefficient of correlation (r) between soil properties in the 0.0-0.10 m soil layer, in Nova Canaã do Norte, MT, and Cachoeira Dourada, GO

	MBC	MBN	BR	qCO ₂	SOC	qMIC	
		Nova Canaã do Norte					
MBC	1						
MBN	0.798**	1					
BR	0.182	0.715^{*}	1				
qCO ₂	-0.260	0.352	0.899**	1			
SOC	0.117	0.378	0.562	0.521	1		
qMIC	0.947**	0.667*	0.005	-0.415	-0.205	1	
		Cachoeira Dourada					
MBC	1						
MBN	0.972**	1					
BR	0.667	0.689	1				
qCO ₂	-0.369	-0.288	0.441	1			
SOC	0.875**	0.900**	0.884**	0.055	1		
qMIC	0.593	0.482	-0.052	-0.795*	0.135	1	

MBC: microbial biomass carbon; MBN: microbial biomass nitrogen; BR: basal soil respiration; qCO_2 : metabolic quotient; SOC: soil organic carbon; and qMIC: microbial quotient. Value of r followed by ^{*} and ^{**} is significant at 5 and 1 % probability, respectively.

variance and the second component 34 %. The correlation indices for the biological properties in the principal components are shown in table 1.

Four groups were formed: the first by the degraded pasture, the second by the recovered pasture, the third by the iCLF3 at the sampling positions in the center row of trees and at 3.0 m from that row, and the fourth by the iCLF3 at the sampling positions of 1.5, 4.5, 6.0, and 9.0 m from the center row of trees (Figure 3).

The positive correlations in PCA1, i.e., to the right in the plot, indicate that MBC (0.99), MBN (0.98), and *q*MIC (0.49) served to discriminate the degraded pasture from the iCLF3 at all their sampling positions, while BR (0.75) and SOC (0.92) discriminated the recovered pasture from the iCLF3. In PCA2, the sampling positions of iCLF3 in the center row of trees and at 3.0 from that row were discriminated from the positions at 1.5, 4.5, 6.0, and 9.0 m from the center row of trees by qCO_2 (-0.94) and qMIC (0.79).

The soil under degraded pasture had higher MBC and MBN than the soil under the iCLF3 (Table 2). In addition, MBC was 15 % higher in Cachoeira Dourada than in the soil under recovered pasture. The soil under degraded pasture had MBC and MBN from 33 to 55 % and from 220 to 540 % higher than in the iCLF3, respectively, depending on the sampling position. These two properties had high positive correlations (Table 3). Although *q*MIC had a higher absolute value in the soil under degraded pasture, it showed no statistical difference from the other systems.

BR and SOC were higher in the soil under recovered pasture than under the iCLF3 (Table 2). The SOC in the soil under degraded pasture was also 23 to 30 % higher than under the iCLF3, depending on the sampling position. The recovered pasture showed no difference from the degraded pasture for SOC, but BR and qCO_2 were 26 and 43 % higher, respectively. SOC had high positive correlations with MBC, MBN, and BR (Table 3).

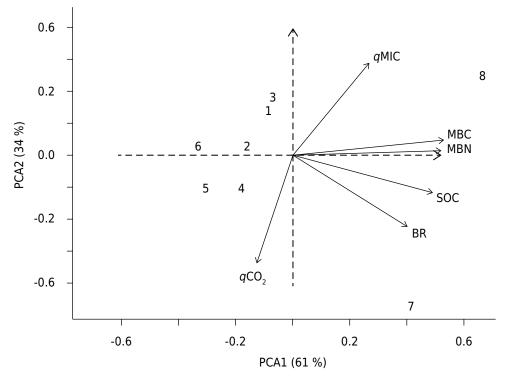


Figure 3. Biplot generated by principal component analysis (PCA) of the biological properties in the 0.00-0.10 m soil layer of the *Latossolo Vermelho Ácrico* (Oxisol) under different uses in Cachoeira Dourada, MT, Brazil. 1, 2, 3, 4, 5, and 6: sampling in the center row and at 1.5, 3.0, 4.5, 6.0, and 9.0 m from this row, respectively; 7: recovered pasture; and 8: degraded pasture. MBC: microbial biomass carbon, MBN: microbial biomass nitrogen, BR: soil basal respiration, qCO_2 : metabolic quotient, SOC: soil organic carbon, and qMIC: microbial guotient.



In absolute values, qCO_2 was lower and qMIC was higher in the soil under the iCLF3 at the sampling positions in the center row of trees and at 3.0 m from that row compared to the soil at the positions of 1.5, 4.5, 6.0, and 9.0 m from the center row of trees (Table 2); this may have contributed to the separation into different groups. These properties had a negative correlation (Table 3).

DISCUSSION

The higher values of MBC and MBN in the soil under degraded pasture compared with the integrated systems, both in Nova Canaã do Norte and in Cachoeira Dourada, are probably due to no tillage of the pasture for conversion into farm land, which can preserve the fungal hyphae and large number of fine roots, increasing the input of organic substrates into the system via root exudates (Reis Júnior and Mendes, 2007). The fasciculate grass root system, which is very concentrated in the first 0.10 m depth, results in increased C input into the soil through the rhizosphere and necromass, both of which activate the microbiota in the soil (Carneiro et al., 2009). Soils under pasture can have high levels of organic matter due to the efficiency of grasses in incorporating organic material into the soil (Netto et al., 2009). In order to form the iCLF1 and iCLF3, pastures underwent intense transformation, and favorable microbiota conditions were probably lost. Likewise, management practices for pasture recovery resulted in a reduction in MBC content in the soil compared with the degraded pasture in Cachoeira Dourada. Properties considered sensitive to management, MBC and MBN, expressed this change well, and their high positive correlation corroborates the results obtained by other authors (Chaer and Tótola, 2007) for areas with different eucalyptus management practices. According to these authors, this implies a relatively invariant C:N ratio in the microbial biomass of the areas studied.

The higher MBC values in the areas of degraded pasture show that even in situations where pastures are not well managed, they are capable of carrying large microbial biomass, probably due to the high organic matter content and dense root mass protecting the rhizospheric environment (Alvarenga et al., 1999). Another factor that may explain higher MBC rates in pastures than in areas of the iCLF with eucalyptus is the presence of substances with antimicrobial activity found in the necromass of this species. Lower MBC values are reported in areas with eucalyptus compared with other crops (Costa et al., 1995). The high MBN found in pastures indicate that these systems behave as important N storage compartments in the soil, and this N becomes available to plants after the death of microorganisms (Souza et al., 2010).

The *q*MIC value can be used to reflect the efficiency of conversion of organic C into microbial C (Sparling, 1992). Losses and stability of *q*MIC in the soil mineral fraction may vary according to soil class, management practices, utilization, plant cover, and sampling time (Anderson and Domsch, 1993). This ratio also expresses the amount of organic C in the soil immobilized in the microbial biomass, demonstrating microorganism behavior in C immobilization, which may be inversely proportional to the intensity of management practices in a soil (Cardoso et al., 2009; Silva et al., 2010). The soil was intensively managed during the conversion of pasture into the iCLFs, resulting in lower *q*MIC in integrated systems than in the degraded pasture in Nova Canaã do Norte. This suggests that lower management intensity leads to a higher MBC/SOC ratio and, as the integrated systems had similar potential for reserving SOC in the soil, there is high correlation of *q*MIC with MBC and MBN.

The *q*MIC values found in Nova Canaã do Norte and Cachoeira Dourada are corroborated by the literature, which considers that the microbial component normally composes 1 to 4 % of the organic C content (Jenkinson and Ladd, 1981). However, the absolute values of *q*MIC under the iCLF3 were higher in Cachoeira Dourada than in Nova Canaã do Norte. Perhaps for this reason, the iCLF3 in Cachoeira Dourada showed no difference from the degraded pasture in relation to *q*MIC. The *q*MIC had the lowest discriminating power among the properties that indicated the separation of these systems, and its low efficiency in the discrimination of agricultural systems here corroborates the results of other studies (Islam and Weil, 2000; D'Andréa et al., 2002; Jakelaites et al., 2008; Pôrto et al., 2009).

The higher BR and qCO₂ values in the soil under degraded pasture and under the iCLF3 in Nova Canaã do Norte and the positive correlation among these properties suggest that an imbalance may have occurred in these environments. Systems that promote lower qCO_2 are considered better from the biological point of view, because they prevent CO₂ losses by microbiota respiration. An increase in CO₂ would result in lower C incorporation into microbial biomass (Gama-Rodrigues, 1999; Silva et al., 2010), which can occur due to the low efficiency of the microbial community or some type of stress (Anderson and Domsch, 1993). This differentiation between systems caused by CO_2 rates may indicate equilibrium for lower values and stress or disturbance conditions for higher values (Tótola and Chaer, 2002). Thus, the soil under the iCLF1 shows greater equilibrium in its metabolic activities, placing less stress on the microbiota, which is desirable in farming systems. This result indicates that differences are found in the soil properties when the soil is under pasture and it is converted into an iCLF, but the number of rows adopted in an integrated system can also influence the microorganism dynamics in the soil and the quality of these properties. In Cachoeira Dourada, the recovered pasture emerged as a more disturbed environment than the degraded pasture, because of the higher BR and qCO_2 values, which indicate stress conditions for soil microbiota, which was likely caused by the management practices applied for its recovery. Although the difference was not statistically significant, the degraded pasture showed higher qMIC, which was negatively correlated with qCO_2 . High qMIC rates presuppose good quality of organic matter (Wardle, 1994), and directly reflects microbial activity and explains the negative correlation between this property and qCO_2 . Improvement in soil biological quality can be achieved by adopting agricultural systems that reduce qCO_2 . In this regard, the iCLF3, over three years, was not able to improve soil quality in relation to the degraded pasture.

The high amount of C immobilized in the microbial biomass and the high BR and qCO_2 values appear not to have initially hampered the accumulation of SOC in the soil under degraded pasture in Nova Canaã do Norte, since it was higher or similar to that observed under the iCLFs. Similarly, in Cachoeira Dourada, SOC was higher in the soil under pasture than in the iCLF3 at all sampling positions, which is in line with the positive correlations between MBC, MBN, and SOC. The effectiveness of grass in maintaining SOC in the soil, as reported in other studies (D'Andréa et al., 2004; Pôrto et al., 2009), accounts for the high SOC values found in soils under pasture.

The accumulation of SOC under pasture associated with high BR values, and even positive correlation between these properties in Cachoeira Dourada, indicates [unlike the results of Carneiro et al. (2009)] that the soil microbial population may not be consuming high amounts of C for its maintenance to the point of promoting loss of this element. Pastures can have high respiratory rates due to the presence of animals and the addition of manure to the soil, promoting a significant increase in microorganism biomass. This is noteworthy because additional substrate plays an important role in microbial metabolism and growth, which modifies the availability of nutrients in the soil (Assis Júnior et al., 2003).

High respiration rates may reflect stress conditions for microbiota, but may also reflect a high level of ecosystem productivity, and this should be analyzed considering each situation (Islam and Weil, 2000); thus, BR results should be carefully interpreted (Silva et al., 2007).

High respiration rates are desirable when rapid decomposition of organic residues and nutrient availability to plants are intended, but this high activity may also reflect faster decomposition of organic matter, which can compromise chemical and physical processes



important for the soil, such as aggregation, water retention capacity, cation exchange capacity, and nutrient losses (Reis Júnior and Mendes, 2007).

Our findings show that because of the soil disturbance caused by implementation of the integrated systems and the short time to evaluation of the biological properties, the iCLFs were not yet consolidated to the point of improving the biological quality of the soil compared with the degraded pasture.

CONCLUSIONS

The integration system with one eucalyptus row disturbed the microbial population less than the degraded pasture, which is shown by the lower metabolic quotient and lower basal respiration.

The sampling position in relation to the tree row had little effect on comparison of soil biological properties of the integrated systems and the degraded pasture.

Microbial biomass carbon and nitrogen and microbial quotient were the properties that mainly discriminated the integrated systems from the degraded pasture.

The crop-livestock-forestry integration systems at three years after implementation have not yet improved the biological quality of the soil in relation to degraded pasture.

ACKNOWLEDGMENTS

The authors acknowledge the financial support for this study received from Embrapa (project 02.11.05.001) and CNPq (project 652601/2010-4) for. The authors also thank Mr. Mario Wolf (Nova Canaã do Norte, MT) and Dr. Abílio Pacheco (Cachoeira Dourada, GO) for allowing access to their properties for the study and their assistance and cooperation during fieldwork.

REFERENCES

Alvarenga MIN, Siqueira JO, Davide AC. Teor de carbono orgânico, biomassa microbiana, agregação e micorriza em solos de Cerrado com diferentes usos. Cienc Agrotec. 1999;23:617-25.

Alvarenga RC, Silva VP, Gontijo-Neto MM, Viana MCM, Vilela L. Sistema integração lavoura-pecuária-floresta: condicionamento do solo e intensificação da produção de lavouras. Inf Agropec. 2010;31:59-67.

Anderson JPE. Soil Respiration. In: Page AL, Miller RH, Keeney DR, editors. Methods of soil analysis. 2nd ed. Madison: American Society of Agronomy; 1982. Pt 2. p. 837-71.

Anderson TH, Domsch KH. The metabolic quotient for CO_2 (qCO_2) as a specific activity parameter to asses the effects of environmental conditions, such as pH, on the microbial biomass of forest soils. Soil Biol Biochem. 1993;25:393-5. https://doi.org/10.1016/0038-0717(93)90140-7

Assis Júnior SL, Zanuncio JC, Kasuya MCM, Couto L, Melido RCN. Atividade microbiana do solo em sistemas agroflorestais, monoculturas, mata natural e área desmatada. Rev Árvore. 2003;27:35-41. https://doi.org/10.1590/S0100-67622003000100005

Assis PCR, Stone LF, Medeiros JC, Madari BE, Oliveira JM, Wruck FJ. Atributos físicos do solo em sistemas de integração lavoura-pecuária-floresta. Rev Bras Eng Agric Amb. 2015;19:309-16. https://dx.doi.org/10.1590/1807-1929/agriambi.v19n4p309-316

Balbino LC, Cordeiro AMC, Oliveira P, Kluthcouski J, Galerani PR, Vilela L. Agricultura sustentável por meio da integração lavoura-pecuária-floresta (iLPF). Inf Agron. 2012;138:1-18.

Cardoso EL, Silva MLN, Moreira FMS, Curi N. Atributos biológicos indicadores da qualidade do solo em pastagem cultivada e nativa no Pantanal. Pesq Agropec Bras. 2009;44:631-7. https://doi.org/10.1590/S0100-204X2009000600012

Carneiro MAC, Souza ED, Reis EF, Pereira HS, Azevedo WR. Atributos físicos, químicos e biológicos de solo de Cerrado sob diferentes sistemas de uso e manejo. Rev Bras Cienc Solo. 2009;33:147-57. https://doi.org/10.1590/S0100-06832009000100016

Chaer GM, Tótola MR. Impacto do manejo de resíduos orgânicos durante a reforma de plantio de eucalipto sobre indicadores de qualidade do solo. Rev Bras Cienc Solo. 2007;31:1381-96. https://doi.org/10.1590/S0100-06832007000600016

Claessen MEC, organizador. Manual de métodos de análise de solo. 2a ed. Rio de Janeiro: Centro Nacional de Pesquisa de Solos; 1997.

Costa MD, Novais RF, Borges AC, Barros NF, Fonseca S. Biomassa microbiana e atividade biológica do solo decorrentes da decomposição de resíduos de eucalipto. In: Anais do 25º Congresso Brasileiro de Ciência do Solo; 1995; Viçosa. Viçosa: Sociedade Brasileira de Ciência do Solo; 1995. p.474-5.

D'Andréa AF, Silva MLN, Curi N, Siqueira JO, Carneiro MAC. Atributos biológicos indicadores da qualidade do solo em sistemas de manejo na região do Cerrado no sul do estado de Goiás. Rev Bras Cienc Solo. 2002;26:913-23. https://doi.org/10.1590/S0100-06832002000400008

D'Andréa AF, Silva MLN, Curi N, Guilherme LRG. Estoques de carbono e nitrogênio e formas de nitrogênio mineral em um solo submetido a diferentes sistemas de manejo. Pesq Agropec Bras. 2004;39:179-86. https://doi.org/10.1590/S0100-204X2004000200012

Dias-Filho MB. Diagnóstico das pastagens no Brasil. Belém: Embrapa Amazônia Oriental; 2014. (Documentos, 402).

Empresa Brasileira de Pesquisa Agropecuária - Embrapa. Centro Nacional de Pesquisa de Solos. Sistema brasileiro de classificação de solos. 2a ed. Rio de Janeiro: Embrapa Solos; 2006.

Empresa Brasileira de Pesquisa Agropecuária - Embrapa. Técnicas de recuperação de pastagens degradadas na Amazônia [internet]. Brasília, DF: Embrapa; 2015 [acesso em 13 jan 2015]. Disponível em: https://www.embrapa.br/busca-de-projetos/-/projeto/205682/tecnicas-de-recuperacao-de-pastagens-degradadas-na-amazonia.

Gama-Rodrigues EF. Biomassa microbiana e ciclagem de nutrientes. In: Santos GA, Camargo FAO, editores. Fundamentos da matéria orgânica: Ecossistemas tropicais e subtropicais. Porto Alegre: Gênesis; 1999. p.227-44.

Islam KR, Weil RR. Land use effects on soil quality in a tropical forest ecosystem of Bangladesh. Agric Ecosyst Environ. 2000;79:9-16. https://doi.org/10.1016/S0167-8809(99)00145-0

Jakelaites A, Silva AA, Santos JB, Vivian R. Qualidade da camada superficial de solo sob mata, pastagens e áreas cultivadas. Pesq Agropec Trop. 2008;38:118-27. https://doi.org/10.5216/pat.v38i2.4171

Jenkinson ES, Ladd JN. The effect of soil measurement and turnoves. In: Paul EA, Ladd JN, editors. Soil biochemistry. New York: Marcel Dekker; 1981. p.415-71.

Kluthcouski J, Aidar H. Uso da integração lavoura-pecuária na recuperação de pastagens degradadas. In: Kluthcouski J, Stone LF, Aidar H, editores. Integração lavoura-pecuária. Santo Antônio de Goiás: Embrapa Arroz e Feijão; 2003. p.183-223.

Lisboa FJG, Chaer GM, Fernandes MF, Berbara RLL, Madari BE. The match between microbial community structure and soil properties is modulated by land use types and sample origin within an integrated agroecosystem. Soil Biol Biochem. 2014;78:97-108. https://doi.org/10.1016/j.soilbio.2014.07.017

Muniz LC, Madari BE, Trovo JBF, Cantanhêde ISL, Machado PLOA, Cobucci T, França AFS. Soil biological attributes in pastures of different ages in a crop-livestock integrated system. Pesq Agropec Bras. 2011;46:1262-8. https://doi.org/10.1590/S0100-204X2011001000021

Netto ITP, Kato E, Goedert WJ. Atributos físicos e químicos de um Latossolo Vermelho-Amarelo sob pastagens com diferentes históricos de uso. Rev Bras Cienc Solo. 2009;33:1441-8. https://doi.org/10.1590/S0100-06832009000500034

Pôrto ML, Alves JC, Diniz AA, Souza AP, Santos D. Indicadores biológicos de qualidade do solo em diferentes sistemas de uso no Brejo Paraibano. Cienc Agrotec. 2009;33:1011-7. https://doi.org/10.1590/S1413-70542009000400010

Reis Júnior FB, Mendes IC. Biomassa microbiana do solo. Planaltina, DF: Embrapa Cerrados; 2007.

Salton JC, Mielniczuk J, Bayer C, Fabricio AC, Macedo MCM, Broch DL, Boeni M, Conceição PC. Matéria orgânica do solo na integração lavoura-pecuária em Mato Grosso do Sul. Dourados: Embrapa Agropecuária Oeste; 2005. (Boletim de pesquisa e desenvolvimento, 29).

Silva EE, Azevedo PHS, De-Polli H. Determinação da respiração basal (RBS) e quociente metabólico do solo (qCO_2). Seropédica: Embrapa Agrobiologia; 2007. (Comunicado técnico, 99).

Silva LG, Mendes IC, Reis Júnior FB, Fernandes MF, Melo JT, Kato E. Atributos físicos, químicos e biológicos de um Latossolo de cerrado em plantio de espécies florestais. Pesq Agropec Bras. 2009;44:613-20. https://doi.org/10.1590/S0100-204X2009000600010

Silva RR, Silva MLN, Cardoso EL, Moreira FMS, Curi N, Alovisi AMT. Biomassa e atividade microbiana em solo sob diferentes sistemas de manejo na região fisiográfica Campos da Vertentes - MG. Rev Bras Cienc Solo. 2010;34:1585-92. https://doi.org/10.1590/S0100-06832010000500011

Soil Survey Staff. Keys to soil taxonomy. 12th ed. Washington, DC: United States Department of Agriculture, Natural Resources Conservation Service; 2014.

Souza ED, Costa SEVGA, Lima CVS, Anghinoni I, Meurer EJ, Carvalho PCF. Carbono orgânico e fósforo microbiano em sistema de integração agricultura-pecuária submetido a diferentes intensidades de pastejo em plantio direto. Rev Bras Cienc Solo. 2008;32:1273-82. https://doi.org/10.1590/S0100-06832008000300035

Souza ED, Costa SEVGA, Anghinoni I, Lima CVS, Carvalho PCF, Martins AP. Biomassa microbiana do solo em sistema de integração lavoura-pecuária em plantio direto, submetido a intensidades de pastejo. Rev Bras Cienc Solo. 2010;34:79-88. https://doi.org/10.1590/S0100-06832010000100008

Sparling GP. Ratio of microbial biomass carbon to soil organic carbon as a sensitive indicator of changes in soil organic matter. Aust J Soil Res. 1992;30:195-207.

Tedesco MJ, Gianello C, Bissani CA, Bohnen H, Volkweiss SJ. Análise de solo, plantas e outros materiais. 2a ed amp rev. Porto Alegre: Universidade Federal do Rio Grande do Sul; 1995. (Boletim técnico, 5).

Tótola MR, Chaer GM. Microrganismos e processos microbiológicos como indicadores de qualidade do solo. Tópic Cienc Solo. 2002;2:195-276.

Vance ED, Brookes PC, Jenkinson DS. An extraction method for measuring soil microbial biomass C. Soil Biol Biochem. 1987;19:703-7. https://doi.org/10.1016/0038-0717(87)90052-6

Wardle DA. Metodologia para quantificação da biomassa microbiana do solo. In: Hungria M, Araújo RS, editores. Manual de métodos empregados em estudos de microbiologia agrícola. Brasília, DF: Embrapa-SPI; Goiânia: Embrapa-CNPAF; Londrina: Embrapa-CNPSO; 1994. p.419-36.

12