POSTHARVEST NITROUS OXIDE EMISSIONS FROM A SUBTROPICAL OXISOL AS INFLUENCED BY SUMMER CROP RESIDUES AND THEIR MANAGEMENT⁽¹⁾

Luisa Fernanda Escobar⁽²⁾, Telmo Jorge Carneiro Amado⁽³⁾, Cimélio Bayer⁽⁴⁾, Luis Fernando Chavez⁽²⁾, Josiléia Acordi Zanatta⁽²⁾ & Jackson Ernani Fiorin⁽⁵⁾

SUMMARY

Nitrous oxide (N₂O) is the most important non-CO₂ greenhouse gas and soil management systems should be evaluated for their N₂O mitigation potential. This research evaluated a long-term (22 years) experiment testing the effect of soil management systems on N₂O emissions in the postharvest period (autumn) from a subtropical Rhodic Hapludox at the research center FUNDACEP, in Cruz Alta, state of Rio Grande do Sul. Three treatments were evaluated, one under conventional tillage with soybean residues (CTsoybean) and two under no-tillage with soybean (NTsoybean) and maize residues (NTmaize). N₂O emissions were measured eight times within 24 days (May 2007) using closed static chambers. Gas flows were obtained based on the relations between gas concentrations in the chamber at regular intervals (0, 15, 30, 45 min) analyzed by gas chromatography. After soybean harvest, accumulated N₂O emissions in the period were approximately three times higher in the untilled soil (164 mg m⁻² N) than under CT (51 mg m 2 N), with a short-lived N_2O peak of 670 mg m 2 h $^1\,$ N. In contrast, soil N_2O emissions in NT were lower after maize than after soybean, with a N_2O peak of 127 g m⁻² h⁻¹ N. The multivariate analysis of N_2O fluxes and soil variables, which were determined simultaneously with air sampling, demonstrated that the main

⁽¹⁾ Parte da Pesquisa de Mestrado da primeira autora junto ao Programa de Pós-Graduação em Ciência do Solo (PPGCS) da Universidade Federal de Santa Maria – UFSM. Recebido para publicação em julho de 2008 e aprovado em novembro de 2009.

⁽²⁾ Doutorando do PPG Ciência do Solo, Universidade Federal do Rio Grande do Sul – UFRGS. Av. Bento Gonçalves 7712, CEP 91501-970 Porto Alegre (RS). E-mails: luisaesc@yahoo.com; leluchavez@yahoo.com; josizanatta@yahoo.com

⁽³⁾ Professor do Departamento de Solos, Universidade Federal de Santa Maria – UFSM. Av. Roraima 1000, Camobi, CEP 97105-900 Santa Maria (RS). Bolsista do CNPq. E-mail: tamado@smail.ufsm.br

⁽⁴⁾ Professor do Departamento de Solos, UFRGS. Bolsista do CNPq. E-mail: cimelio.bayer@ufrgs.br

⁽⁵⁾ Pesquisador da FUNDACEP. Rod. RS 342, km 149, CEP 98100-970 Cruz Alta (RS). E-mail: jackson@fundacep.com.br

driving variables of soil N_2O emissions were soil microbial activity, temperature, water-filled pore space, and NO_3^- content. To replace soybean monoculture, crop rotation including maize must be considered as a strategy to decrease soil N_2O emissions from NT soils in Southern Brazil in a Autumn.

Index terms: global warming, subtropical soils, greenhouse gases, soil tillage, crop rotation.

RESUMO: *EMISSÃO DE ÓXIDO NITROSO DO SOLO NO PERIODO PÓS-COLHEITA ALTERADA PELOS RESÍDUOS DAS CULTURAS DE VERÃO E SEU MANEJO EM LATOSSOLO DO SUL DO BRASIL*

O óxido nitroso (N₂O) é o mais importante gás de efeito estufa excetuando o CO_2 , e os sistemas de manejo devem ser avaliados quanto ao potencial de mitigação da emissão desse gás. O presente estudo foi realizado em experimento de longa duração (22 anos) e teve como objetivo avaliar o efeito de sistemas de manejo nas emissões de N_2O no período pós-colheita (outono) em um Latossolo Vermelho distrófico típico situado na Fundação Centro de Experimentação e Pesquisa Fecotrigo (FUNDACEP), Cruz Alta, RS. Três sistemas de manejo foram avaliados: um em preparo convencional com resíduos de soja (PCsoja) e dois outros em plantio direto com resíduos de soja (PDsoja) e de milho (PDmilho). As emissões de N₂O foram medidas em oito coletas de amostras de ar no período de 24 dias (maio de 2007), usando o método da câmara estática. Os fluxos foram obtidos pela relação entre as concentrações de gases dentro da câmara em intervalos regulares (0, 15, 30 e 45 min), analisada por cromatografia gasosa. Sobre os resíduos de soja, as emissões de N_2O no período avaliado foram aproximadamente três vezes superiores no solo em PD (164 mg m⁻² de N) do que em PC (51 mg m⁻² de N), atingindo pico máximo de curta duração de emissão de 670 mg m⁻² h^{-1} de N. Por outro lado, sobre os resíduos de milho, o solo em PD apresentou uma emissão inferior $(34 \text{ mg } m^{-2} \text{ de } N)$ do que após soja, atingindo valor máximo de 127 mg $m^{-2} h^{-1}$ de N. Variáveis de solo foram avaliadas simultaneamente às coletas de gases, e a análise multivariada dos resultados indicou que as principais variáveis controladoras da emissão de N₂O foram a atividade microbiana, a temperatura, a porosidade preenchida por água e o teor de NO_3^- no solo. A inclusão do milho na rotação de culturas deve ser adotada em substituição à monocultura de soja como estratégia de redução da emissão outonal de N₂O em solos sob plantio direto do Sul do Brasil.

Termos de indexação: aquecimento global, solos tropicais, gases de efeito estufa, preparos de solo, rotação de culturas.

INTRODUCTION

The atmospheric concentrations of the three main greenhouse gases (GHGs) – carbon dioxide (CO_2), nitrous oxide (N_2O) , and methane (CH_4) – have increased rapidly in the last few decades, which is a phenomenon associated to anthropogenic activities (Mosier et al., 1991; 1998). Worldwide, it is estimated that agriculture contributes with approximately 22 % to the total CO_2 emissions, 80 % to the total N_2O and 55 % to the total CH_4 emissions (IPCC, 2007). On the other hand, it is estimated that 75 % of CO_2 , 94 % of N_2O , and 91 % of the CH_4 emissions in Brazil come from agricultural activities (Embrapa, 2006). Although emitted in smaller amounts, the global warming potential of N₂O is 296 times higher than of CO_2 (IPCC, 2007). Thus, the marked contribution of N₂O emission by agriculture and the potential of this gas to trap thermal infrared radiation justify the need of characterization of the soil management practices with a way to reduce soil N_2O emission (Six et al., 2004).

Most N_2O is produced by nitrification and denitrification processes in the soil (Firestone & Davidson, 1989). Nitrification, which requires aerobic conditions, depends on NH4+ supply and is mediated by autotrophic bacteria, whereas denitrification is performed by anaerobic heterotrophic bacteria, which depend on the availability of labile organic C (Rice et al., 1988) and NO_3^- . Their activity is intensified in anaerobic environments or soil microsites with low O₂ availability (Moreira & Siqueira, 2006; Aita & Giacomini, 2007). In addition to these soil variables, temperature, water-filled pore space (WFPS), and pH have also been identified as N₂O-production-controlling variables in agricultural soils, since they affect the activity of nitrifying and denitrifying bacteria as well (Maag & Vinther, 1996; Weitz et al., 2001; Dalal et al., 2003).

Among the agricultural practices, N fertilizers, soil tillage, and legume grain crops have been cited regarding their effect on soil N₂O emissions. The inefficient use of N fertilizers and continuous legume cropping are mainly responsible for stimulating soil N_2O emissions to the atmosphere since they increase the soil mineral N content and influence the soil labile C supply (Dalal et al., 2003; Gomes et al., 2009). In turn, soil tillage affects the majority of the N_2O emission-controlling soil variables and higher emissions of this GHG have usually been reported in soils under NT than under CT (Rice & Smith, 1982; Liu et al., 2007). This finding has been attributed to a lower O₂ diffusion due to soil compaction (Vinten et al., 2002; Baggs et al., 2003; Liu et al., 2006), mainly in periods of frequent and intense rainfall (Jantalia et al., 2006), and to a higher microbial biomass activity, consuming O_2 and forming anaerobic microsites (Baggs et al., 2006). However, most results regarding N₂O emission were obtained in temperate soils, and limited information is available for tropical and subtropical Oxisols, where favorable soil physical properties of soil structure and aeration as well as rapid water-infiltration may restrict N₂O production and emission by denitrification (Jantalia et al., 2006; Metay et al., 2007; Jantalia et al., 2008).

The main objective of this study was to evaluate the long-term effect of soil management systems on N_2O emissions from a Rhodic Hapludox in the postharvest period of summer grain crops (soybean and maize) under the subtropical climatic conditions of the state of Rio Grande do Sul, Brazil.

MATERIAL AND METHODS

Experimental site characterization

The study was carried out in a 22-year experiment conducted at the Fundação Centro de Experimentação e Pesquisa Fecotrigo (FUNDACEP), Cruz Alta, state of Rio Grande do Sul (RS), Brazil. The research center FUNDACEP (latitude 28 ° 36 ' S, longitude 53 ° 40 'W, 409 m asl) lies in the center of the plateau of the state (Rio Grande do Sul, 1994). The soil is classified as typic dystrophic Red Latosol by the Brazilian Soil Taxonomy System (Embrapa, 2005), and as Rhodic Hapludox by the USDA Soil Taxonomy (USDA, 1999). The regional climate is humid, type Cfa 2a, according to Köppen's classification (Moreno, 1961), with a mean annual rainfall of 1,755 mm (mean from 1974 to 2006 – FUNDACEP weather station) with an annual drainage volume of 513 mm and evenly distributed rainfall during the year, slightly concentrated in the spring (Maluf, 2000). The annual mean temperature is 18.7 °C (mean from 1998 to 2006 - FUNDACEP weather station), with a minimum temperature of 8.6 °C in July and maximum of 30 °C in January (Moreno, 1961).

The experiment tested two tillage systems (CT: conventional tillage with plowing + disking operations and NT: no-till with minimum soil disturbance) in the main plots and three crop rotations in sub-plots (13.3 x 30.0 m): CR-0 - wheat (*Triticum aestivum* L.)/ soybean (Glycine max L. Merr.); CR-1 - wheat/soybean/ black oat (Avena strigosa Schreber)/soybean/black oat+common vetch (Vicia sativa L. Walp)/maize (Zea mays L.)/radish oil (Raphanus sativus var. oleiformis); CR-2 - black oat/soybean/wheat/soybean. Crop rotation 1 was tripled and wheat, black oat and black oat+common vetch were used as initial crops in a way that both soybean and maize were planted in the same summer of every year. At the beginning of the experiment, the soil properties (0-0.20 m) were the following: 570 g kg⁻¹ clay, 120 g kg⁻¹ silt, 310 g kg⁻¹ sand, 32 g kg^{-1} organic matter, pH H₂O = 4.5, P = 19 mg dm⁻³, $K = 0.21 \text{ cmol}_c \text{ dm}^{-3}, \text{ Al}^{3+} = 0.12 \text{ cmol}_c \text{ dm}^{-3}, \text{ and} \text{ Ca}^{2+} + \text{Mg}^{2+} = 0.42 \text{ cmol}_c \text{ dm}^{-3}.$ The crops were managed according to technical recommendations regarding seeds, fertilization rates, sowing period, pest and disease control, as specifically reported by Campos (2006).

Treatments

Soil N₂O emissions were evaluated in CR-1, in May 2007 in three plots in this crop rotation system. Two were assessed after soybean harvest, in succession to black oat, under NT and CT, and the third after maize harvest, in succession to black oat + common vetch, under NT. Maize was harvested on February 28, 2007, and radish oil was planted immediately after the harvest, while soybean was harvested on April 18, 2007. The cover crop used after soybean harvest was black oat + common vetch, sown with a seed drill SHM 1517. Conventional tillage (CT) consisted of plowing to a depth of 0.20 m, followed by harrow disking to a depth of 0.15 m, within an interval of two days between plowing and harrow disking. In the NT System, the winter cover crop was sown on the maize and soybean residues and soil tilling was restricted to the crop rows. In each treatment, an area of 2 x 2 m was delimited for soil N_2O emission and soil sampling.

Measurements of nitrous oxide emissions

Soil N₂O emissions were evaluated eight times in 24 days with sampling intervals ranging from 1 to 5 days, immediately after soil tillage. Air samples for N₂O analysis were taken using polyvinyl chloride (PVC) static chambers (height 0.20 m, diameter 0.25 m). Immediately before air sampling, the atmosphere inside the chamber was homogenized with an internal fan for 30 s and the internal temperature monitored with a digital thermometer. The chambers were placed on an aluminum base which was inserted 0.05 m deep into the soil and maintained in the experimental plot during the entire evaluation period. During sampling, the internal chamber atmosphere was isolated by filling water into a channel at the upper part of the base upon which the PVC chamber was supported. Three static chambers were used per treatment.

The air was sampled from 10 to 11 a.m., as proposed by Jantalia et al. (2008), 0, 15, 30, and 45 min after the closure of the chambers, using 20 mL polypropylene syringes equipped with valves in the top of the chambers. Air samples were cool-stored and taken to the Environmental Biogeochemical Laboratory of the Federal University of Rio Grande do Sul-Porto Alegre - RS, Brazil, where they were analyzed by gas chromatography within less than 24 hours after sampling. N₂O was determined using a gas chromatograph Shimadzu GC 2014 Greenhouse model, equipped with an electron capture detector (ECD), and a Porapack Q column at 70 °C, using N₂ as the carrier gas at a flow of 26 mL min⁻¹, injector temperature of 250 °C and detector temperature of $325 \, {}^{\circ}\text{C}$. N₂O flows were calculated by the equation $F(N-N_2O) = d[N_2O]/dt \ge 28 \ge MW \le P \le V/R \le T,$ where $d[N_2O]/dt$ is a change in the gas concentration within the chamber in the time interval (L min⁻¹); MW is the molecular weight of the gas; V and T are the volume (L) and the inner temperature (°K) of the chamber; P is the pressure within the chamber, assumed as 1 atm and R is the universal gas constant (L atm $K^{\cdot 1}$ mol^{$\cdot 1$}). The variation of the gas concentration over time was obtained by the angular coefficient of the adjusted linear regression. The daily mean N₂O emission was calculated by the mean value of the three chambers installed in each treatment and the emission of the evaluation period was obtained by the integration of the area below the curve, which was established by the interpolation of the daily emission values.

Soil analysis

Simultaneously to air sampling, the soil temperature (0.10 m), gravimetric moisture, and the $\mathrm{NH_4^+}$ and the $\mathrm{NO_3^-}$ contents (0–0.10 m) were monitored. The soil temperature was evaluated by geothermometers and soil moisture calculated by drying a sub-sample under forced air circulation at $105~^{o}C$ for 24 h. The soil NH_4^+ and NO_3^- were extracted from the soil samples using 1.0 mol L^{-1} KCl solution, determined by distillation in semi-micro Kjeldahl and acid titration (Tedesco et al., 1995). The microbial biomass activity was assessed based on the quantification of the soil CO₂-C flux (Baggs et al., 2003), determined by the concomitant CO_2 and N_2O analysis of the same air samples. In a GC 2014 chromatograph, CO_2 was reduced to CH_4 and quantified by a flame ionization detector (FID) at 250 °C. WFPS was calculated based on the values of soil bulk density and gravimetric moisture.

Statistical analysis

The effect of the soil management systems on $N_2O\,$ emissions was evaluated by descriptive data analysis

based on the mean standard deviation. Soil N_2O emission, soil temperature, microbial biomass activity, WFPS, and the NO3⁻ and NH4⁺ soil contents were subjected to multivariate analysis based on Principal Coordinate Analysis (PCA), using software MULTIV (Pillar, 1997). The data of each variable were transformed by vectors (centering and normalization) and the product moment was used as similarity measure between the management systems on the different evaluation dates. Only coordinates with eigenvalues > 1 and explaining > 30 % of variability were considered. Coefficients of correlation > 0.60 were included in the interpretation of the principal coordinates. The scatter diagram was complemented with cluster analysis, which allowed the verification of the similarity patterns among soil management systems in each field evaluation.

RESULTS AND DISCUSSION

Meteorological conditions during the study period

Mean daily air temperatures ranged from 4 to 18 °C during the study period, and rainfall from 0.1 to 69 mm (Figure 1). On average, the weather conditions were colder and wetter than in the normal mean. In May, the rainfall volume exceeded the normal average of the period by 24 % (179 mm), while the mean air temperature was 13 % (14 °C) lower than the normal average in May.

Soil N₂O emission

Soil N_2O emissions were influenced by the tillage systems and the soybean and maize post-harvest residues (Figure 1). From the soybean crop residues, N_2O emissions were higher in NT soil (164 mg m⁻² N) than CT soil (51 mg m⁻² N). In the NT soil, the N₂O emissions peaked in the first two evaluations, with a maximum of 670 mg N m⁻² h⁻¹ recorded 19 days after soybean harvest. Afterwards, there was an exponential decrease of N₂O emission, although in general slightly higher than the N_2O emissions recorded in the CT soil (Figure 1), with a N_2O peak (143 g m⁻² h⁻¹ N) on the 29th day after soybean harvest, which was more than four times lower than the respective value in NT soil (Figure 1). In an Oxisol, also in Rio Grande do Sul, Jantalia et al. (2008) found fluxes in the range of 80 - 150 mg m⁻² h⁻¹ N for both NT and CT in the first three weeks after sowing. The N₂O emission ranges were therefore similar in the cited and the present study, although Jantalia et al. (2008) reported lower differences in soil N_2O fluxes between tillage systems and a lower N peak emission compared to our results. On the whole-year basis, Jantalia et al. (2008) observed mean fluxes ranging from 8.1 to 18.7 mg m⁻² h⁻¹ N. In a three-year study, Rochette et al. (2008) found that emissions from NT

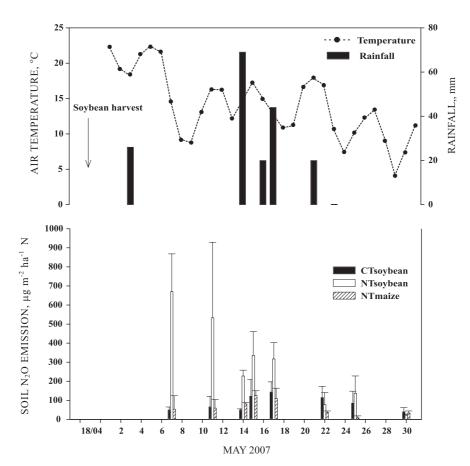


Figure 1. Rainfall, air temperature in May, and nitrous oxide (N_2O) emission from a subtropical Oxisol in autumn (May 7 to 30, 2007), in Southern Brazil as influenced by tillage system (conventional CT and notillage NT) after soybean (CTsoybean and NTsoybean) and after maize harvest (NTmaize), in the rotation sequence black oat/soybean/black oat + common vetch/maize/radish oil/wheat/soybean. Bars represent the mean standard error.

plots in a poorly drained heavy clay soil were rarely different (p > 0.05) from those of moldboard plow plots when fluxes were low, but were greater during almost all episodes of high emissions, similarly to the trend observed here. In the study of Rochette et al. (2008), a few peaks of N₂O fluxes in NT plots reached exceptionally high levels between 2.000 and 16.000 mg m⁻² h⁻¹ N. The peaks of N₂O fluxes from temperate, poorly drained soil (Gleysoil) were much higher than reported in our study with tropical, well-drained soil (Oxisol).

Other studies, in agreement with the present findings, also showed higher soil N_2O emission from NT than from CT soils (Rice & Smith, 1982; Smith et al., 2001; Yamulki & Jarvis, 2002; Liu et al., 2006; Liu et al., 2007; Rochette et al., 2008; Gomes et al., 2009). The main reasons, according to those authors, is related to soil compaction and higher WFPS, resulting from the higher soil moisture, and in some cases, lower soil porosity in NT. These variables are inversely related to soil O_2 diffusion, therefore favoring N₂O production by denitrifying bacteria activity. Nevertheless, in the soil investigated, the small difference in bulk density in the NT soil (1.23 Mg m^{-3} in the 0-0.10 m layer) in comparison to CT soil (1.20 Mg m⁻³ at the same depth), and the considerable similarity of the WFPS values (Figure 2) cannot explain the 10 times higher N₂O emissions from NT than from CT soil in the first sampling (Figure 1). This suggests the existence of other soil and crop management factors controlling N₂O emission in NT soil, which will be approached by the multivariate analysis. At this same site, Chavez et al. (2009) and Pes (2009) found that the seeding operation in NT increased soil gas exchanges. These authors suggest that even the minimal soil disturbance by the driller was enough to increase GHG emission. In addition, Varner et al. (2003) reported that mortality of fine roots, due to their fast turnover, has the potential to contribute significantly to N₂O production and fluxes. Keller et al. (2005) found that soil compaction also increased the N₂O flux from a North Brazilian Oxisol.

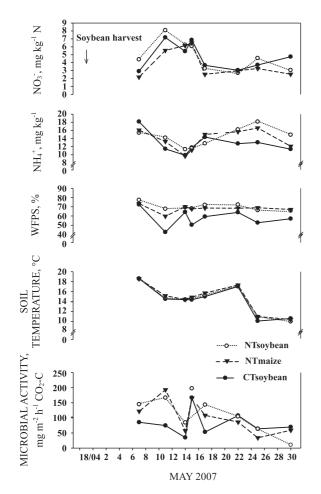


Figure 2. Microbial activity, contents of NO₃⁻ and NH₄⁺, WFPS, and soil temperature of a subtropical Oxisol in autumn (May 7 to 30, 2007), in Southern Brazil as influenced by tillage systems (conventional tillage-CT and no-tillage-NT) after soybean (CTsoybean and NTsoybean) and after maize harvest (NTmaize), in the rotation sequence black oat/soybean/black oat + common vetch/maize/radish oil/wheat/ soybean.

After maize harvest, the mean soil N_2O emission in NT soil was 34 mg m⁻² N in the evaluation period, with an N_2O peak of 127 mg m⁻² h⁻¹ N (Figure 1), which was approximately five times below the maximum observed after soybean harvest. The lowest N_2O soil emission in NT after maize harvest indicates, mainly, the microbial biomass assimilation of mineral N for high C:N maize residue decomposition, mainly of NO_3^- (Figure 2), decreasing the substrate to the N_2O production by denitrification and nitrification processes in soil.

According to Aita & Giacomini (2007), the decomposition of N-rich crop residues, eg., of soybean, is less influenced by the lower soil-crop residue contact in NT soils than by a high C:N ratio of the crop residues. This would explain the rapid increase in the soil mineral N contents observed under NT after soybean harvest (Figure 2). Consequently, the input of residues with a low C:N ratio represents a high input of labile C, which stimulated microbial activity and may have resulted in the considerable O_2 consumption, creating anaerobic microsites in the soil surface layer and favoring N₂O production in the NT soil (Smith et al., 2003). On the other hand, in CT soil this would have not occurred at the same intensity since plowing and harrowing tillage harmonized the crop residue distribution in the 0–0.20 m layer, disfavoring the formation of such microsites.

The positive correlation between CO_2 and N_2O fluxes (p < 0.007, n = 8, r = 0.52) supports this hypothesis, indicating that the highest soil N_2O emission occurred simultaneously with the peak of soil microbial activity (Rice et al., 1988). In studies carried out in England and Germany, respectively, Baggs et al. (2003) and Sehy et al. (2003) also verified positive relations between the CO_2 and N_2O fluxes, emphasizing that mulch on the NT soil surface favored moisture conservation, besides gradually labile C input, essential in the denitrification process. The relation between labile C and the denitrifying activity in NT soil results in an increased N_2O flux, as reported previously by Rice et al. (1988) and Liu et al. (2007).

The N₂O emission peaks observed in this study were superior to those reported in earlier studies in a South Brazilian Alfisol (Gomes et al., 2009) and Oxisol (Jantalia et al., 2006; Metay et al., 2007; Jantalia et al., 2008), in which soil N₂O emission rates were approximately five times lower than those found in this study. However, these studies were carried in spring-summer, and the first with maize was grown after common vetch (Vicia sativa L.), and the second and fourth during soybean growth. Therefore, in both experiments the growing plants absorbed available mineral soil NO₃⁻ and because it uncorroborated to N₂O emission. This study conducted after soybean harvest possibly explains the higher soil N₂O emission rates, since in this period, emission peaks of up to 3,500 mg m⁻² h⁻¹ N have been verified elsewhere (Yang & Cai, 2005; Ciampitti et al., 2005; 2008), resulting from the large supply of labile organic C by the crop residues and from the exudates and products of nodule and root senescence, which are promptly metabolized by soil microorganisms (Rochette et al., 2004; Ciampitti et al., 2005; Yang & Cai, 2005). In a Canadian heavy clay soil, Rochette et al. (2004) reported a short period of high emissions (up to 480 mg m⁻² h⁻¹ N) after soybean harvest, presumably resulting from the high denitrification following the input of available C and N substrates when the soil water content was high. In central Iowa (USA), soybean fields exhibited N₂O peak fluxes of 630 mg m⁻² h⁻¹ N, after rainfall events (Parkin & Kaspar, 2006). These results are similar to those found in our study.

Multivariate analysis of the main variables that control the soil N_2O flux

The PCA analysis was used to identify the driving variables of N_2O emissions. Through the ordination analysis of the values of N_2O emissions and the soil variables, a scatter diagram was obtained for the three treatments (Figure 3). Axis 1 explained 36 % of the data variability, and axis 2 explained 34 % (Table 1). The variables with significant loading on axis 1 were N_2O emission, microbial activity (CO₂-C), soil temperature, and WFPS. On axis 2, soil NO₃⁻ content had positive loading and soil NH₄⁺ content had a significant negative loading (Table 1).

The soil N₂O emission of the group III (1st, 2nd, 4th, and 5th samplings in NT soybean postharvest and in the 4th in NT maize postharvest) were the highest and were associated with soil temperature, microbial biomass activity, WFPS, and soil NO₃⁻ content (Figure 3). The relation of these variables with N₂O flux in this group indicated N₂O production by denitrification, which was favored by the high WFPS values (Smith et al., 2003; Liu et al., 2007) and the consumption of soil O₂ due to the microbial activity oxidizing labile organic C (Figure 2) in NT soil, and consequent formation of anaerobic microsites. These results were similar to those reported by Khalil and Baggs (2005), who claimed that the denitrification process contributes considerably to agricultural soil

 N_2O emissions and that NO_3^- availability is the major driving variable regulating the magnitude of these emissions. On the other hand, in CT soil, the occurrence of anaerobic microsites is not probable even under soybean residues. In the other samplings (Groups I, II and IV), there was no prevailing control factor in the N_2O emission, which may explain the lowest emission rates. In a previous study carried out in South Brazil, Jantalia et al. (2008) observed a poor relationship between WFPS and N_2O flux. These authors associate this result to frequently low WFPS, of less than 40 %, despite heavy rain events (above 60 mm day) due to fast drainage into the Oxisol.

The findings of this study evidence the need of enhanced crop rotations under NT after legume grain crops, in particular soybean, to mitigate soil N_2O emissions. For this purpose, the improvement of the synchronism between N release by the legume crop residues and the demand of the subsequent crop (graminea or crucifera) with high N demand may be a pormising strategy to reduce mineral N availability, and consequently, reduce N_2O emissions. For the evaluation of the effect of soil management on reduction of soil N_2O emissions in future research, the whole crop rotation cycle should idealistically be contemplated, taking the emission of the other GHGs into account as well as soil C accumulation and the CO_2 -C costs of crop production systems.

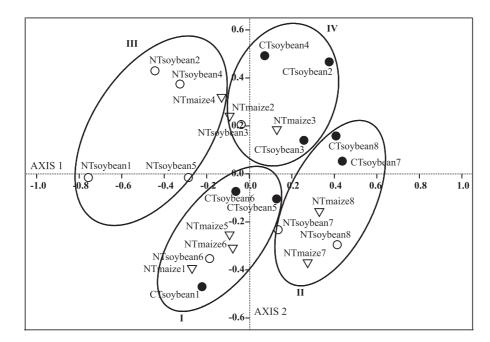


Figure 3. Scatter diagram of the variables and tillage systems (conventional-CT and no-tillage-NT) evaluated after soybean (CTsoybean and NTsoybean) and after maize harvest (NTmaize), in eight samplings (1–8), in the crop rotation black oat/soybean/black oat+common vetch/maize/radish oil/wheat/soybean under *Rhodic Hapludox* during autumn (May 7 to 30, 2007), in Southern Brazil. The clusters formed by the similarity between the management systems are indicated as I, II, III, and IV.

Table 1. Correlation coefficients between the variables evaluated in a subtropical Oxisol in autumn (May 7 to 30, 2007), in Southern Brazil and the ordination axes obtained in the Principal Coordinate Analysis

Variable	Principal	Coordinate
	Axis 1	Axis 2
Eigen values	2.1	2.0
Percentage	36	34
N_2O emission (µg m ⁻² h ⁻¹ N)	-0.75	0.34
Microbial activity (mg $m^{\cdot 2} h^{\cdot 1} C$)	-0.72	0.47
Soil temperature (°C)	-0.77	-0.13
WFPS (%)	-0.63	-0.53
$NH_{4}^{+}(mg \ kg^{-1} \ N)$	-0.27	-0.76
NO_3^- (mg kg ⁻¹ N)	-0.06	0.91

CONCLUSIONS

The N_2O emission from soil after soybean harvest is higher under no-tillage than under conventional tillage. Results indicate that the denitrification process is the major source of N_2O in the wet and cool autumn of Rio Grande do Sul, and that the main driving variables of N_2O emissions are microbial biomass activity, soil temperature, water-filled pore space (WFPS), and soil NO_3^- content. The maximum soil N_2O emissions found in this study after soybean harvest were higher than previously reported for Brazilian Oxisols. Nitrous oxide emissions can be reduced by the cultivation of maize in succession to soybean, and by the sowing of high-N-demanding winter cover crops immediately after soybean harvest.

ACKNOWLEDGEMENTS

The authors are indebted to the Fundação de Amparo a Pesquisa do Estado do Rio Grande do Sul (FAPERGS), Conselho Nacional de Desenvolvimento Científico e Tecnológico (CNPq), and the Ministério da Ciência e Tecnologia (MCT) for the financial support of the project PRONEX "Carbon sequestration and mitigation of greenhouse gas emissions by conservationist soil management systems and opportunities for agribusiness in Rio Grande do Sul, Brazil".

LITERATURE CITED

AITA, C. & GIACOMINI, S.J. Matéria orgânica do solo, nitrogênio e enxofre nos diversos sistemas de exploração agrícola. In: YAMADA, T.; STIPP E ABDALLA, S.R. & VITTI, G.C. Nitrogênio e enxofre na agricultura brasileira. Piracicaba, IPNI Brasil, 2007. p.1-41.

- BAGGS, E.M.; STEVENSON, M.; PIHLATIE, M.; REGAR, A.; COOK, H. & CADISCH, G. Nitrous oxide emissions following application of residues and fertiliser under zero and conventional tillage. Plant Soil, 254:361-370, 2003.
- BAGGS, E.M.; CHEBII, J. & NDUFA, J.K. A short-term investigation of trace gas emissions following tillage and no-tillage of agroforestry residues in Western Kenya. Soil Till. Res., 90:69-76, 2006.
- CAMPOS, B.C. Dinâmica do carbono em Latossolo Vermelho sob sistemas de preparo de solo e de culturas. Santa Maria, Universidade Federal de Santa Maria, 2006. 188p. (Tese de Doutorado)
- CERRI, C.C. & CERRI, C.E.P. Seqüestro de carbono em solos na América Latina. B. Inf. SBCS, 32:40-44, 2007.
- CIAMPITTI, I.A.; CIARLO, E.A. & CONTI, M.E. Nitrous oxide emission during soybean culture: Inoculation and nitrogen fertilization effects. Ci Suelo, 23:123-131, 2005.
- CIAMPITTI, I.A.; CIARLO, E.A. & CONTI, M.E. Nitrous oxide emissions from soil during soybean [(*Glycine max* (L.) Merrill] crop phenological stages and stubbles decomposition period. Biol. Fert. Soils, 44:581-588, 2008.
- CHAVEZ, L.F.; AMADO, T.J.C.; BAYER, C.; LA SCALA, N.; FIORIN, J.E.; CAMPOS, B.C. & ESCOBAR, L.F. Carbon dioxide efflux in a Rhodic Hapludox as affected by tillage systems in Southern Brazil. R. Bras. Ci. Solo, 33:325-334, 2009.
- DALAL, R.C.; WANG, W.; ROBERTSON, G.P. & PARTON, W.J. Nitrous oxide emission from Australian agricultural lands and mitigation options: A review. Austr. J. Soil Res., 41:165-195, 2003.
- EMPRESA BRASILEIRA DE PESQUISA AGROPECUÁRIA -EMBRAPA. Centro Nacional de Pesquisa de Solos. Sistema brasileiro de classificação de solos. Rio de Janeiro, Embrapa-Solos, 2005. 374p.
- EMPRESA BRASILEIRA DE PESQUISA AGROPECUÁRIA/ CENTRO NACIONAL DE PESQUISA DO MEIO AMBIENTE – EMBRAPA/CNPMA. Primeiro inventário brasileiro de emissões antrópicas de gases de efeito estufa: Emissões de óxido nitroso proveniente de solos agrícolas. Brasília, 2006. 105p.
- FIRESTONE, M.K. & DAVIDSON, E.A. Microbiological basis of NO and N_2O production and consumption in soils. In: ANDREAE, M.O. & SCHIMEL, D.S., eds. Exchange of trace gases between terrestrial ecosystems and the atmosphere. New York, Wiley, 1989. p.7-21.
- GOMES, J.; BAYER, C.; COSTA, F.S.; PICCOLO, M.C.; ZANATTA, J.A.; VIEIRA, F.C.B. & SIX, J. Soil N₂O emissions under long term legume-based crop rotations in Southern Brazil. Soil Sci. Soc. Am. J., 2008.
- INTERGOVERNMENTAL PANEL ON CLIMATE CHANGE -IPCC. Climate change 2007: The physical science basis. The Fourth Assessment Report. Cambridge, UK, UNEP, 2007.

- JANTALIA, C.P.; ZOTARELLI, L.; SANTOS, H.P.; TORRES, E.; URQUIAGA, S.; BODDEY, R.M. & ALVES, B.J.R. Em busca da mitigação da produção de óxido nitroso em sistemas agrícolas: Avaliação de práticas usadas na produção de grãos no Sul do País. In: ALVES, B.J.R.; URQUIAGA, S.; AITA, C.; BODDEY, R.M.; JANTALIA, C.P. & CAMARGO, F.A.O., eds. Manejo de sistemas agrícolas. Impacto no seqüestro de C e nas emissões de gases de efeito estufa. Porto Alegre, Genesis, 2006. p.81-107.
- JANTALIA, C.P.; SANTOS, H.P.; URQUIAGA, S.; BODDEY, R.M. & ALVES, B.J.R. Fluxes of nitrous oxide from soil under different crop rotations and tillage systems in the South of Brazil. Nutr. Cycl. Agroecosyst., 82:161-173, 2008.
- KELLER, M.; VARNER, R.K.; DIAS, J.D.; SILVA, H.; CRILL, P.M.; OLIVEIRA, R.C. & ASNER, G.P. Soil-atmosphere exchange of nitrous oxide, nitric oxide, methane, and carbon dioxide in logged and undisturbed forest in the Tapajos National Forest, Brazil. Earth Interact., 9:1-28, 2005.
- KHALIL, M.I. & BAGGS, E.M. $\rm CH_4$ oxidation and $\rm N_2O$ emissions at varied soil water-filled pore spaces and headspace $\rm CH_4$ concentrations. Soil Biol. Biochem., 37:1785-1794, 2005.
- LEE, J.; SIX, J.; KING, A.P.; VAN KESSEL, C. & ROLSTON, D.E. Tillage and field scale controls on greenhouse gas emissions. J. Environ. Qual., 35:714-725, 2006.
- LIU, X.J.; MOSIER, A.R.; HALVORSON, A.D. & ZHANG, F.S. The impact of nitrogen placement and tillage on NO, N_2O , CH_4 and CO_2 fluxes from a clay loam soil. Plant Soil, 280:177-188, 2006.
- LIU, X.J.; MOSIER, A.R.; HALVORSON, A.D.; REULE, C.A. & ZHANG, F.S. Dinitrogen and N₂O emissions in arable soils: Effect of tillage, N source and soil moisture. Soil Biol. Biochem., 39:2362-2370, 2007.
- MALUF, J.R.T. Nova classificação climática do Estado do Rio Grande do Sul. R. Bras. Agrometerol., 8:141-150, 2000.
- MAAG, M. & VINTHER, F.P. Nitrous oxide emission by nitrification and denitrification in different soil types and at different soil moisture contents and temperatures. Applied Soil Ecol., 4:5-14, 1996.
- METAY, A.; OLIVER, R.; SCOPEL, E.; DOUZET, J.M.; MOREIRA, J.A.A.; MARAUX, F.; FEIGL, B.J. & FELLER, C. N₂O and CH₄ emissions from soils under conventional and no-till management practices in Goiânia (Cerrados, Brazil). Geoderma, 141:78-88, 2007.
- MOREIRA, F.M.S. & SIQUEIRA, J.O. Microbiologia e bioquímica do solo. 2.ed. Lavras, Universidade Federal de Lavras, 2006. 729p.
- MORENO, J.A. Clima do Rio Grande do Sul. Porto Alegre, Secretaria da Agricultura, Secção de Geografia, 1961. 38p.
- MOSIER, A.; SCHIMEL, D.; BRONSON, K. & PARTON, W. Methane and nitrous oxide fluxes in native, fertilized and cultivated grassland. Nature, 350:330-332, 1991.

- MOSIER, A.R.; DELGADO, J.A. & KELLER, M. Methane and nitrous oxide fluxes in an acid Oxisol in western Puerto Rico: Effects of tillage, liming and fertilization. Soil Biol. Biochem., 30:2087-2098, 1998.
- PARKIN, T.B. & KASPAR, T.C. Nitrous oxide emissions from corn-soybean systems in the Midwest. J. Environ. Qual., 35:1496-1506, 2006.
- PES, L.Z. Fluxo de gases de efeito estufa em sistemas de preparo do solo e rotação de culturas no Planalto do Rio Grande do Sul. Santa Maria, Universidade Federal de Santa Maria, 2009. 98p. (Tese de Mestrado)
- PILLAR, V.D. Multivariate exploratory analysis and randomization testing with MULTIV. Coenoses, 12:145-148, 1997.
- RICE, C.W. & SMITH, M.S. Denitrification in no-till and plowed soils. Soil Sci. Soc. Am. J., 46:1168-1173, 1982.
- RICE, C.W.; SIERZEGA, P.E.; TIEDJE, J.M. & JACOBS, L.W. Stimulated denitrification in the microenvironment of a biodegradable organic waste injected into soil. Soil Sci. Soc. Am. J., 52:102-108, 1988.
- RIO GRANDE DO SUL. Secretaria da Agricultura e Abastecimento. Macrozoneamento agroecológico e econômico. Porto Alegre, SAA/EMBRAPA-CNPT, 1994. v.2. 57p.
- ROCHETTE, P.; ANGERS, D.A.; BÉLANGER, G.; CHANTIGNY, M.H.; PRÉVOST, D. & LÉVESQUE, G. Emissions of N₂O from alfalfa and soybean crops in Eastern Canada. Soil Sci. Soc. Am. J., 68:493-506, 2004.
- ROCHETTE, P.; ANGERS, D.A.; CHANTIGNY, M.H. & BERTRAND, N. Nitrous oxide emissions respond differently to no-till in a loam and a heavy clay soil. Soil Sci. Soc. Am. J., 72:1363-1369, 2008.
- SEHY, U.; RUSER, R. & MUNCH, J.C. Nitrous oxide fluxes from maize fields: Relationship to yield, site-specific fertilization, and soil conditions. Agric. Ecosyst. Environ., 99:97-111, 2003.
- SIX, J.; OGLE, F.J.; BREIDT, F.J.; CONANT, R.T.; MOSIER, A.R. & PAUSTIAN, K. The potential to mitigate global warming with no-tillage management is only realized when practiced in long term. Global Change Biol., 10:155-160, 2004.
- SMITH, P.; GOULDING, K.W.; SMITH K.A.; POWLSON, D.S.; SMITH, J.U.; FALLOON, P. & COLEMAN, K. Enhancing the carbon sink in European agricultural soils: Including trace gas fluxes in estimates of carbon mitigation potential. Nutr. Cycling Agroecosyst., 60:237-252, 2001.
- SMITH, K.A.; BALL, T.; CONEN, F.; DOBBIE, K.E.; MASSHEDER, J. & REY, A. Exchange of greenhouse gases between soil and atmosphere: Interactions of soil physical factors and biological processes. Europ. J. Soil Sci., 54:779-791, 2003.
- TEDESCO, M.J.; GIANELLO, C.; BISSANI, C.A.; BOHNEN, H. & VOLKWEISS, S.J. Analise de solo, plantas e outros materiais, 2.ed. Porto Alegre, Universidade Federal do Rio Grande do Sul, 1995. 174p.

- USDA Soil Survey Staff. Soil Taxonomy A basic system of soil classification for making and interpreting soil survey. 2.ed. Washington, 1999. 871p.
- VARNER, R.K.; KELLER, M.; ROBERTSON, J.R.; DIAS, J.D.; SILVA, H.; CRILL, P.M.; McGRODDY, M. & SILVER, W.L. Experimentally induced root mortality increased nitrous oxide emissions from tropical forest soils. Geophys. Res. Letters, 30:1144, 2003.
- VINTEN, A.J.A.; BALL, B.C.; O'SULLIVAN, M.F. & HENSHALL, J.K. The effects of cultivation method, fertilizer input and previous sward type on organic C and N storage and gaseous losses under spring and winter barley following long-term leys. J. Agric. Sci., 139:231-243, 2002.
- WEITZ, A.M.; LINDER, E.; FROLKING, S.; CRILL, P.M. & KELLER, M. N₂O emissions from humid tropical agricultural soils: Effects of soil moisture, texture and nitrogen availability. Soil Biol. Biochem., 33:1077-1093, 2001.
- YAMULKI, S. & JARVIS, S.C. Short-term effects of tillage and compaction on nitrous oxide, nitric oxide, nitrogen dioxide, methane and carbon dioxide fluxes from grassland. Biol. Fert. Soils, 36:224-231, 2002.
- YANG, L. & CAI, Z. The effect of growing soybean (*Glycine max* L.) on N₂O emission from soil. Soil Biol. Biochem., 37:1205-1209, 2005.