

The effects caused by the replacement of native riparian forest with *Eucalyptus sp.* on the benthic macro-invertebrate community

Marcelo Bevilacqua Remor ¹*, Cesar Santos ², Silvio Cesar Sampaio ³, Luciano Fabris Sgarbi ⁴ and Mauren Sorace ³ ¹UNIOESTE – Western Paraná State University/Cascavel/Biological Science and Health Center/Pós-Graduação em Conservação e Manejos de Recursos Naturais – Street Universitária, 2069 – CEP 85819-110 - Cascavel, P. R. Brazil. ²Embrapa Amapá/Aquaculture and Fisheries – Highway Juscelino Kubtschek, Km 5, n° 2600, CEP 68903-419, Macapá-AP, Brazil. ³UNIOESTE – Western Paraná State University/Cascavel/Technological and Exact Sciences Center/PGEAGRI – Street Universitária, 2069 – CEP 85819-110 -Cascavel, P. R. Brazil. ⁴UFG – Universidade Federal de Goiás/Instituto de Ciências Biológicas/Pós-Graduação em Ecologia e Evolução – Campus Samambaia, CP 131, CEP 74001-970, Gaiânia-GO, Brazil. *e-mail: remor @hotmail.com

Received 28 September 2012, accepted 20 April 2013.

Abstract

The replacement of native riparian forests with exotic plants, especially *Eucalyptus sp.* can cause changes in ecological processes of small orders rivers. The leaves of *Eucalyptus sp.* have lower nutrients concentration, higher hardness and secondary metabolites which inhibit the decomposing micro-organisms and benthic macro-invertebrate colonization, which are the connection between the dead organic matter and the rest of the food chain. Thus the aim of the study was to test the following hypothesis: leaf decomposition rate will be lower in the substrate composed of *Eucalyptus sp.* leaves, when compared to the substrate composed of native tree species leaves; the benthic macro-invertebrates diversity will be lower in the substrate composed of *Eucalyptus sp.* leaves and the other 30 with a mixture of native trees leaves. Sixty litter bags were used in the experiment, 30 of them were filled with 5 g of *Eucalyptus sp* leaves and the other 30 with a mixture of native trees leaves and substrate composed of *Eucalyptus sp.* leaves; the benthic macro-invertebrates diversity was lower in the substrate composed of native trees leaves. From the results it was concluded that leaf decomposition rates were similar for both substrates, substrate composed of *Eucalyptus sp.* leaves; the benthic macroinvertebrates diversity was lower in the substrate composed of *Eucalyptus sp.* leaves; the benthic macroinvertebrates diversity was lower in the substrate composed of *Eucalyptus sp.* leaves; the benthic macroinvertebrates diversity was lower in the substrate composed of *Eucalyptus sp.* leaves; the benthic macroinvertebrates diversity was lower in the substrate composed of *Eucalyptus sp.* leaves; the benthic macroinvertebrates diversity was lower in the substrate composed of *Eucalyptus sp.* leaves and substrate composed of native tree species leaves.

Key words: Litter decomposition, exotic plants, litter bag, degradative succession, diversity.

Introduction

In small second-order streams, where the amount of solar energy entering the water is a limiting factor, the main source of resources and energy that contributes to increased productivity is the organic matter from riparian vegetation ^{1, 2}. As a consequence, the allochthonous organic matter and its decomposition allow supporting important food chains ³ as well as the cycling of nutrients and other chemical elements in such environments.

The decomposition rates of leaf litter vary considerably among the diverse vegetation species. This process is influenced by the physical and chemical characteristics of the litter and the environment^{4,5} as well as the micro and macro fauna of aquatic environments. Such relationship influences directly the breakdown of organic matter performed by fungi, bacteria and invertebrates (Gessner *et al.*⁶).

The aquatic ecosystems have suffered impacts due to the replacement of native riparian vegetation by exotic species (Richardson *et al.*⁷). Such changes affect the amount and quality of the leaf litters ^{8,9}, causing alterations in the aquatic ecological processes, especially those related to leaf decomposition and nutrients cycling processes performed by the microbial communities and benthic detritivorous macro-invertebrates ^{10, 11}.

In Brazil in 2007, the total forest area planted with exotic species was 5,844,000 ha, and in 2011 it was 6,516,000 ha, and

the *Eucalyptus sp.* was the most common species. In 2007 the area planted with *Eucalyptus sp.* totaled 3,970,000 ha and in 2011 4,874,000 ha, an increase of 20% over the period ¹².

Some authors have reported the negative impact of *Eucalyptus sp.* leaves on the decomposition micro-organisms; it reduces the colonization rate of filamentous fungi and yeasts ^{13, 14}. Sampaio *et al.* ¹⁵ and Callisto *et al.* ¹⁶ also demonstrated that for the benthic macro-invertebrates the consumption of *Eucalyptus sp.* leaves causes the breakdown of the trophic chain and reduction of the organisms diversity. In laboratory, the shredder *Tipula lateralis* Meig (Diptera: Tipulidae) rejected the eucalyptus leaves when mixed with leaves of other species, besides the fact that they do not grow on a diet based exclusively on *Eucalyptus sp.* leaves ¹⁷.

Some of the problems associated with the decomposition and consumption of eucalyptus leaves by benthic macro-invertebrates involve physical characteristics such as hardness and the presence of cuticle ^{18, 19}, besides the chemical composition of the plant, which has low concentration of nitrogen and phosphorous ²⁰, high contents of tannins and dense oil glands that may act as a toxic substance ^{21, 22} and cause a low decomposition rate.

Therefore, based on the premise that *Eucalyptus sp.*, when compared to other native species, has a greater amount of

chemical compounds that inhibit the biological activity, this study has the objective of testing the following hypotheses: the foliar decomposition rates are lower in substrates containing leaves of *Eucalyptus sp.* than in substrates comprised of leaves of native plant species; the diversity of benthic macro-invertebrates will be lower in the substrate containing leaves of *Eucalyptus sp.* than in the substrate with leaves of native plant species.

Materials and Methods

Study conditions: The experiment was conducted at coordinates $25^{\circ}9'10''$ S; $53^{\circ}56'50''$ W, altitude 590 m, in western Paraná, from November to December 2007. The climate in the region, according to Köeppen's classification, is mesothermal subtropical super humid, with average annual precipitation of 1800mm, hot summers, infrequent frosts, and a higher rainfall concentration during the summer months, but no definite dry season. Average temperature is 20°C and relative air humidity is 75% (Caviglione *et al.*²³). The second-order stream has an average width of four meters and average depth of 0.4 meters. The riparian forest is preserved and consists of seasonal semi-deciduous vegetation having an average width of 25 meters on each side of the stream.

The experiment: Leaves of native plants were collected from the riparian vegetation along the stream, and leaves of *Eucalyptus sp.* were collected from a neighboring reforestation area. All indigenous plants were identified, and the collected leaves, together with the *Eucalyptus sp.* leaves were dried in forced-air ovens at a temperature of 60°C for 24 hours.

Sixty litter bags were made of high-density, 20 mmpolyethylene screen, sewn with nylon thread to form 250×200 mm bags. Later, five grams of dried leaves were introduced into each litter bag, resulting in 30 litter bags containing substrate of *Eucalyptus sp.* (SFE) and the other 30 containing substrate of native tree leaves (SFN). The native plants used in SFN are shown in Table 1.

Table 1. Native tree species used in the litter bag							
substrate of native tree leaves.							

Family	Scientific name
Meliaceae	Cedrella fissilis Vellozo
Myrtaceae	Campomanesia xanthocarpa O. Berg
Tiliaceae	Luehea divaricata Martius & Zuccarini
Caesalpinaceae	Bauhinia forficata Benth
Bignoniaceae	Tabebuia Alba (Cham.) Sandwith
Mimosoideae	Inga uruguensis Hooker & Arnott
Aquifoliaceae	Ilex paraguariensis Saint Hilaire
Lauraceae	Ocotea puberula (Rich.) Nees
Apocynaceae	Aspidosperma polyneuron Muell. Arg.

The litter bags, sealed and numbered, were transported in plastic bags and incubated into the streambed using stones to fix them. The substrates were placed alternately along the longitudinal and transverse axis of the stream to keep environmental heterogeneity (Fig. 1).

Four litter bags of each type of substrate (SFE and SFN) were collected in intervals of 3, 7, 17, 24, 30, 37 and 46 days of incubation. The litter bags were removed from the stream using a 0.25 mm-mesh macro-invertebrates collector (D-frame net), and then were put into plastic bags and transported to the laboratory.

In the laboratory, the substrates were screened in a set of 1 mm, 0.50 mm and 0.25 mm screens to separate the leaves from the

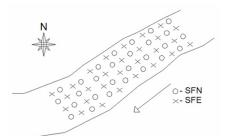


Figure 1. Arrangement of the leaf litter bags on the streambed. SFN - substrate comprised of native tree leaves; SFE - substrate comprised of *Eucalyptus sp.* leaves. The arrow indicates the stream flow.

macro-invertebrates. The individuals found were preserved in a 70% ethanol solution and then identified to family level, when possible, with a stereoscopic microscope ^{24, 25}.

The leaves were washed, then dried in a forced-air oven at 60°C to reach constant weight, and weighed in a precision scale in order to determine loss of foliar mass.

Data analysis: The foliar decomposition coefficients (k) were determined by adjusting the weight loss data to the negative exponential model $W_t = W_0 e^{-kt}$, as described by Webster and Benfield ²⁶, where W_t is the remaining weight, W_0 is the initial weight, t is time (days), and k is the decomposition coefficients.

A Bray-Curtis similarity analysis with the substrate type and incubation time, the number of taxa rate, number of individuals, dominance, diversity and Simpson's dominance, Shanon-Wiener's diversity, Margalef's diversity, equitability indices and Berger-Parkers dominance were calculated according to the procedures implemented in the PAST 2.15 (Hammer *et al.*²⁷) software.

Results and Discussion

The k values at the end of the experiment were nearly 0.1015 d^{-1} for SFE and 0.1061 d^{-1} for SFN.

The results found for SFE are approximately 8 to 12 times higher than those found by Galizzi and Marcheses²⁸ and Sampaio *et al.*²⁹, respectively.

The results obtained for SFN are difficult to compare with other studies due to the following situations: the breakdown of the mixed litter can be altered by additive effects resulting from the species interaction or determined by some dominant species in the process ^{30, 31}. Decomposition of the species used in the SFN has not been sufficiently studied. Only two genera have previous studies. Ardón *et al.* ³² studied the decomposition of the species *Luehea seemannii* Triana and Planch, and found 0.033 d⁻¹, three times lower than SFN. Moretti *et al.* ³³ studied the genus *Oceta sp.* and found 0.009 d⁻¹, 12 times lower than SFN.

The foliar mass loss at the end of the experiment was higher in SFN when compared to SFE, though it was only 4% higher. However, comparison between the weight losses of the two substrates during collection shows interesting results (Table 2 and Fig. 2).

In the first sample collection, during the period of higher precipitation (96 mm), three days of incubation, the weight loss for SFE was of 17% and for SFN it was of 29.3%. At the sixth collection, the second period of higher precipitation (50 mm), with 37 days of incubation, the weight loss for SFE was of 11%, and for SFN of 18%. These differences in mass loss between the

Table 2. Weight loss of the substrate containing leaves of

 Eucalyptus sp. and the substrate containing leaves of

 native trees.

Т	Р	PME	PMN	PMAE	PMAN
3	96	17.00	29.30	17.00	29.30
7	70	18.05	17.70	35.05	47.00
17	16	7.75	7.00	42.80	54.00
24	15	2.80	3.00	45.60	57.00
30	8	9.65	8.00	55.25	65.00
37	50	11.00	18.00	66.25	83.00
46	43	15.70	3.00	81.95	86.00

T: Time (days); P: Precipitation in sampling intervals (mm); PME: Percentage of mass loss in the substrate of *Eucalyptus sp.* leaves at each interval; PMN: Percentage of mass loss of the substrate of native tree leaves at each interval; PMAE: percentage of accumulated mass loss in the substrate of *Eucalyptus sp.*; PMAN: percentage of accumulated mass loss of the substrate of native tree leaves.

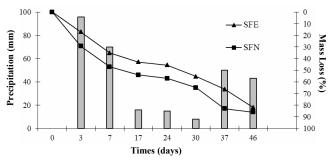


Figure 2. Precipitation and foliar weight loss of the substrate composed of leaves of *Eucalyptus sp.* (SFE) and of the substrate composed of indigenous plant leaves (SFN) during the sampling period.

two substrates were due to the fact that the *Eucalyptus sp.* leaves have thick cuticles, which diminish the mass loss resulting from abrasion with water ^{18,19}. However, at the seventh sample collection, after 46 days of incubation, despite the occurrence of a rainfall of 43 mm, the weight loss in SFE corresponded to 15.7%, and in SFN to 3%. Therefore, it is clear that the cuticle effect was inexistent at the 46th day of incubation.

Since higher rainfall levels cause more mass loss, one can conclude that leaching and fragmentation caused by the stream flow speed and turbulence accelerate leaf weight loss ⁴. This is evidenced by Pearson's correlation between rainfall and the percentage of weight loss in each sampling period. Correlations were positive for SFE (0.85) and for SFN (0.89). Paul and Meyer ³⁴ noticed that the decomposition rate of leaves of *Rhododendron maximum* L. increased four times during the rainy season.

Table 3 shows that 1622 specimens of benthic macroinverterbrates were found, representing 30 taxa. Out of this amount, 542 (33.4%) are representative of the family Chironomidae, 446 (27.5%) of the family Elmidae and 223 (13%) of the class Bivalvia. The number of taxa found is similar to that found by Moretti *et al.* ³⁵, but the number of individuals was twice as high. Gonçalves Jr. *et al.* ³⁶ also reported high densities of the Chironomidae and Elmidae. It is worth noting that the family Chironomidae is often numerically dominant in freshwater environments in different climatic regions ³⁷.

Specimens of the families Corydalidae, Gripopterygidae, Libellulidae, Psephenidae and Tipulidae were found only in SFN. In laboratory experiments, Canhoto and Graça ^{17, 18} noticed that specimens of the family Tipulidae did not colonize SFE. However, individuals of the families Leptophlebiidae, Hydrophilidae, Notonectida and Tabanidae were found only in SFE. Representatives of the families Hydrophilidae, Notonectidae, and Tabanidae are

Table 3. Tax	ons and number of individuals four	nd in the substrate
CO	prised of leaves of Eucalyptus sp	o. and in the
sul	strate containing leaves of native	trees.

Class	Order	Family	Ν	SFN	SFI
		Beatidae	41	17	24
	Ephemeroptera	Caenidae	46	20	26
		Leptophlebiidae	1	0	1
		Hydropsychidae	19	16	3
		Leptoceridae	18	12	6
	Trichoptera	Limnephilidae	34	23	11
		Philopotamidae	49	38	11
		Polycentropodidae	3	1	2
		Calopterygidae	11	6	5
	Odonata	Coenagrionidae	4	2	2
		Libellulidae	1	1	0
	Dlassata	Gripopterygidae	1	1	0
Insecta	Plecoptera	Perlidae	6	5	1
	Coleoptera	Elmidae	446	241	20
		Gyrinidae	8	2	6
		Hydrophilidae	4	0	4
		Psephenidae	1	1	0
		Ceratopogonidae	42	13	29
		Chironomidae	542	213	32
	Dinton	Empilidae	3	2	1
	Diptera	Simuliidae	12	9	3
		Tabanidae	2	0	2
		Tipulidae	3	3	0
	Megaloptera	Corydalidae	1	1	0
	Hemiptera	Notonectidae	1	0	1
Crustacea	Decapoda	-	62	31	31
Bivalvia	-	-	233	119	11
Gastropoda -		-	10	3	7
Oligochaeta -		-	8	2	6
Hirudinea	-	-	8	7	1

N: Total number of individuals found; SFN: Number of individuals found in the substrate composed of leaves of native trees; SFE: Numbers of individuals found in the substrate composed of *Eucalyptus sp.* leaves.

predators, and those of the family Leptophlebiidae are Collector / Gatherers (Poff *et al.* ³⁸), so neither the SFE substrate nor the SFN have any direct effect upon them. Moreover, these families were found in low densities, what may indicate that they were captured because of the drift, suspended on the water column, and not necessarily colonizing the substrate ³⁹.

The community descriptive indices (Table 4) show that the benthic macro-invertebrates succeeded in colonizing SFN after the first collection at the third day of incubation until the fifth collection in 30 days of incubation. In the following samples, the indices show that in SFE the community was more balanced. This is because the slow leaf loss in SFE provided a larger area and a more resistant shelter for the benthic macro-invertebrates that take nutrients from the water column ⁴⁰; at the 37th day the leaf weight in SFE was nearly 23% higher than in SFN. SFN had a larger number of taxa per weigh unit from the first to the sixth sample collection, and only in the last collection the number of taxa per unit was higher in SFE (Table 4).

The community reached its climax between the third collection after 17 days of incubation and the fifth collection after 30 days of incubation; in the 4th collection after 24 days incubation, it was found the greatest number of taxa in both substrates (Table 4). These results can be explained by the theory of degradative ecological succession of Begon *et al.*⁴¹. This theory sustains that the substrates colonization begins with some generalist species, and then specialized species begin to colonize until the climax. After the climax, the community diversity begins to decline, because the substrate reaches an advanced stage of decay and can no longer feed the community.

Table 4. Descriptive indices of the community in the substrate composed of

 Eucalyptus sp. leaves and in substrate composed of native tree leaves during

 the experiment period of time.

	S	Ν	D	Ds	H'	А	J	D	S/M
Eucalyptus spp 3 days	8	30	0.331	0.669	1.446	2.058	0.696	0.500	1.93
Native 3 days	11	35	0.159	0.841	2.064	2.813	0.861	0.257	3.11
Eucalyptus spp 7 days	9	28	0.214	0.786	1.846	2.401	0.840	0.393	2.77
Native 7 days	11	50	0.186	0.814	1.916	2.556	0.799	0.280	4.15
Eucalyptus spp 17 days	12	147	0.346	0.654	1.525	2.204	0.614	0.551	4.20
Native 17 days	17	249	0.290	0.710	1.737	2.900	0.613	0.498	7.39
Eucalyptus spp 24 days	17	190	0.277	0.723	1.764	3.049	0.623	0.458	6.25
Native 24 days	21	158	0.214	0.786	2.041	3.951	0.671	0.329	9.77
Eucalyptus spp 30 days	15	234	0.345	0.655	1.437	2.566	0.531	0.457	6.70
Native 30 days	18	247	0.283	0.717	1.840	3.086	0.637	0.494	10.29
Eucalyptus spp 37 days	9	50	0.203	0.797	1.782	2.045	0.811	0.300	5.33
Native 37 days	6	35	0.295	0.705	1.401	1.406	0.782	0.429	7.06
Eucalyptus spp 46 days	10	47	0.273	0.727	1.703	2.338	0.739	0.468	11.08
Native 46 days	6	115	0.387	0.614	1.144	1.054	0.639	0.530	8.57
Total Eucalyptus spp	25	831	0.242	0.759	1.878	3.570	0.583	0.396	-
Total native	26	789	0.196	0.804	2.071	3.748	0.636	0.305	-
S: Number of taxons; N: Number of	S: Number of taxons; N: Number of individuals; D: Dominance; D ₄ : Simpson's diversity and dominance; H': Shanon-Wiener's diversity; α:								

Margalef's diversity; J: Equitability; d: Berger-Parker's dominance; S/M: number of taxa per gram of substrate.




Figure 3. Bray-Curtis similarity analysis between the type of substrate and incubation time. SFN: substrate composed of native tree leaves; SFE: substrate composed of *Eucalyptus sp.* leaves. The numbers following the abbreviations indicate the incubation time (days).

Bray-Curtis similarity analysis (Fig. 3) grouped the collection that presented the greatest richness and diversity. It shows that in the third collection, after 17 days of incubation, the difference between SFN and SFE was of 31%. At the 4th collection, after 24 days of incubation, the difference was of 40%, and in the fifth collection, 30 days incubation, difference was of 32%. This difference may be attributed to the kind of substrate. SFE has low concentration of nitrogen and phosphorous, high levels of tannins and dense oil glands that can act as a benthic macro-invertebrates repellent, thus decreasing the community diversity ¹⁸⁻²².

Conclusion

The rate of foliar decomposition was the same for both the substrate composed of *Eucalyptus sp.* leaves and the substrate composed of indigenous tree leaves.

Diversity of benthic macro-invertebrates was lower in the substrate composed of leaves of *Eucalyptus sp.*, when compared to the substrate containing leaves of native species.

References

- ¹Bojsen, B. H. and Barriga, R. 2002. Effects of deforestation on fish community structure in Ecuadorian Amazon streams. Freshwater Biol. 47(11):2246-2260.
- ²Davies, P. M., Bunn, S. E. and Hamilton, S. K. 2008. Primary production in tropical streams and rivers, Chapter 2. In Dudgeon, D. (ed.), Tropical Stream Ecology. Elsevier, London, 23-42 p.
- ³Cebrian, J. and Lartigue, J. 2004. Patterns of herbivory and decomposition in aquatic and terrestrial ecosystems. Ecological Monograph **74**(2):237-259.
- ⁴Abelho, M. 2001. From litterfall to breakdown in streams: A review. The Scientific World Journal 1:656-680.
- ⁵Wantzen, K. M., Yule, C. M., Mathooko, J. M. and Pringle, C. M. 2008. Organic matter processing in tropical streams, Chapter 3. In Dudgeon, D. (ed.), Tropical Stream Ecology. Elsevier, London, pp. 44-64.
- ⁶Gessner, M. O., Chauvet, E. and Dobson, M. 1999. A perspective on leaf litter breakdown in streams. Oikos 85(2):377-384.
- ⁷Richardson, D. M., Holmes, P. M., Esler, K. J., Galatowitsch, S. M., Stromberg, J. C., Kirkman S. P., Pysek P. and Hobbs R. J. 2007. Riparian vegetation: Degradation, alien plant invasions, and restoration prospects. Divers. Distrib. **13**(1):126-139.
- ⁸Reinhart, K. O. and VandeVoort, R. 2006. Effect of native and exotic leaf litter on macroinvertebrate communities and decomposition in a western Montana stream. Divers. Distrib. **12**(6):776-781.
- ⁹Swan, C. M., Healey, B. and Richardson, D. C. 2008. The role of native riparian tree species in decomposition of invasive tree of heaven (*Ailanthus altissima*) leaf litter in an urban stream. Ecoscience **15**(1):27-35.
- ¹⁰Graça, M. A., Pozo, J., Canhoto, C. and Elosegi, A. 2002. Effects of Eucalyptus Plantation on detritus, decomposers, and detritivores in stream. The Scientific World Journal 2:1173-1185.
- ¹¹Harner, M. J., Crenshaw, C. L., Abelho, M., Stursova, M., Shah, J. F. J. and Sinsabaugh, R. L. 2009. Decomposition of leaf litter from a native tree and an actinorhizal invasive across riparian habitats. Ecological Applications 19(5):1135-1146.
- ¹²ABRAF Associação Brasileira de Produtores de Florestas Plantadas. 2012. Anuário estatístico da ABRAF 2012 ano base 2011. ABRAF – Brasília. 150 p.
- ¹³Bärlocher, F., Canhoto, C. and Graça, M. A. S. 1995. Fungal colonization of alder and *Eucalyptus* leaves in two streams in Central Portugal. Archiv für Hydrobiologie **133**(4):457-470.

- ¹⁴Chauvet, E., Fabre, E., Elósegui, A. and Pozo, J. 1997. The impact of eucalypt on the leaf-associated aquatic hyphomycetes in Spanish streams. Canadian Journal of Botany 75(6):880-887.
- ¹⁵Sampaio, A., Cortes, R. and Leão, C. 2004. Yeast and macro-invertebrate communities associated with leaf litter decomposition in a second order stream. Int. Rev. Hydrobiol. **89**(5):453-466.
- ¹⁶Callisto, M., Barbosa, F. A. R. and Moreno, P. 2002. The influence of *Eucalyptus* plantation on the macrofauna associated with *Salvinia auriculata* in Southeast Brazil. Braz. J. Biol. **62**(1):63-68.
- ¹⁷Canhoto, C. and Graça, M.A.S. 1995. Food value of introduced eucalypt leaves for a Mediterranean stream detritivore: *Tipula lateralis*. Freshwater Biol. **34**(2):209-214.
- ¹⁸Canhoto, C. and Graça, M. A. S. 1999. Leaf barriers to fungal colonization and shredders (*Tipula lateralis*) consumption of decomposing *Eucalyptus globulus*. Microb. Ecol. **37**(1):163-172.
- ¹⁹Cooper, P. D. 2001. What physiological processes permit insects to eat Eucalyptus leaves? Austral Ecol. 26(5):556-562.
- ²⁰Davies, J. N. and Boulton, A. J. 2009. Great house, poor food: Effects of exotic leaf litter on shredder densities and caddisfly growth in 6 subtropical Australian streams. J. N. Am. Benthol. Soc. 28(2):491-503.
- ²¹Bernhard-Reversat, F., Main, G., Holl, K., Loumeto, J. and Ngao, J. 2003. Fast disappearance of the water-soluble phenolic fraction in eucalypt leaf litter during laboratory and field experiments. Appl. Soil Ecol. 23(3):273-278.
- ²²Campbell, I. C. and Fuchshuber, L. 1995. Polyphenols, condensed tannins, and processing rates of tropical and temperate leaves in an Australian stream. J. N. Am. Benthol. Soc. **14**(1):174-182.
- ²³Caviglione, J. H., Kiihl, L. R. B., Caramori, P. H. and Oliveira, D. 2000, Cartas climáticas do Paraná. Londrina: IAPAR. CD-ROM.
- ²⁴Fernádez, H. R. and Domínguez, E. 2001. Guia para la detreminación de los artropodos bentónicos sudamericanos. Universidad Nacional de Tucumán, San Miguel de Tucumán. 282 p.
- ²⁵McCafferty, W. P. and Provonsha, A. 1981. Aquatic entomology: The fishermen's and ecologists' illustrated guide to insects and their relatives. Science Book International, Boston. 448 p.
- ²⁶Webster, J. R. and Benfield, E. F. 1986. Vascular plant breakdown in freshwater ecosystems. Ann. Rev. Ecol. Syst. 17:567-594.
- ²⁷Hammer, Ø., Harper, D. A. T. and Ryan, P. D. 2001. PAST: Paleontological Statistics Software Package for Education and Data Analysis. Palaeontologia Electronica 4(1):9. http://palaeo-electronica.org/ 2001_1/past/issue1_01.htm.
- ²⁸Galizzi, M. C. and Marchese, M. 2009. Colonización de hojas en descomposición de *Eucalyptus camaldulensis* Dehnhardt por invertebrados en un cauce secundario del río Paraná médio. Hidrobiológica **19**(2):141-149.
- ²⁹Sampaio, A., Cortes, R. and Leão, C. 2001. Invertebrate and microbial colonisation in native and exotic leaf litter species in a mountain stream. Int. Rev. Hydrobiol. **86**(4):527-540.
- ³⁰Hoorens, B., Aerts, R. and Stroetenga, M. 2003. Does initial litter chemistry explain litter mixture effects on decomposition? Oecologia 137(4):578-586.
- ³¹Swan, C. M. and Palmer, M. A. 2004. Leaf diversity alters litter breakdown in a Piedmont stream. J. N. Am. Benthol. Soc. **23**(1):15-28.
- ³²Ardón, M., Pringle, C. M. and Eggert, S. L. 2009. Does leaf chemistry differentially affect breakdown in tropical versus temperate streams? Importance of standardized analytical techniques to measure leaf chemistry. J. N. Am. Benthol. Soc. 28(2):440-453.
- ³³Moretti, M., Gonçalves Jr., J. F. and Callisto, M. 2007. Leaf breakdown in two tropical streams: Differences between single and mixed species packs. Limnologica **37**(3):250-258.
- ³⁴Paul, M. J. and Meyer, J. L. 1996. Fungal biomass of 3 leaf litter species during decay in an Appalachian stream. J. N. Am. Benthol. Soc. 15(4):421-432.
- ³⁵Moretti, M. S., Gonçalves Jr., J. F., Ligeiro, R. and Callisto, M. 2007b. Invertebrates colonization on native tree leaves in a neotropical stream (Brazil). Int. Rev. Hydrobiol. 92(2):199-210.

- ³⁶Gonçalves Jr., J. F., Rezende, C. R. S., França, J. and Callisto, M. 2012. Invertebrate colonisation during leaf processing of native, exotic and artificial detritus in a tropical stream. Mar. Freshw. Res. **63**(5):428-439.
- ³⁷Esteves, F. A. 1998. Fundamentos de limnologia. 2ª edição. Interciência, Rio de Janeiro. 602 p.
- ³⁸Poff, N. L., Olden, J. D., Vieira, N. K. M., Finn, D. S., Simmons, M. P. and Kondratieff, B. C. 2006. Functional trait niches of North American lotic insects: traits-based ecological applications in light of phylogenetic relationships. J. N. Am. Benthol. Soc. 25(4):730-755.
- ³⁹Towsend, C. R. and Hildrew, A. G. 1975. Field experiments on the drifting, colonization and continuous redistribution of stream benthos. J. Anim. Ecol. 45(3):759-772.
- ⁴⁰Molinero, J. and Pozo, J. 2004. Impact of a eucalyptus (*Eucalyptus globulus* Labill.) plantation on the nutrient content and dynamics of coarse particulate organic matter (CPOM) in a small stream. Hydrobiologia **528**:143-165.
- ⁴¹Begon, M., Harper, J. L. and Townsend, C. R. 1996. Ecology: Individuals, populations and communities. 3rd Edition. Blackwell Science, Oxford. 1068 p.